

2021 FIREFLIES MEDIA GUIDE

Columbia Fireflies Staff	2
Segra Park Information	3
Segra Park Ground Rules	4
Media Policies and Information	5
Pre-game Schedule	6
Columbia Media Outlets	7
Kansas City Royals Top 10 Prospects	8
Kansas City Royals Affiliates	8
Fireflies Field Staff	
Fireflies Player Profiles	13
Kansas City Royals 2020 Draft Summary	. 25
2019 Fireflies Season Recap	. 27
2019 Fireflies Game Log	. 28
2019 Fireflies Statistics	.30
Columbia Fireflies Retired Numbers	. 32
Columbia Fireflies in MLB	. 33
Columbia Teams Year-by-Year Results	. 35
Fireflies All-Time Roster	. 37
Low-A East League Information	. 39
2019 South Atlantic League Standings	41
2019 South Atlantic League Attendance/Awards .	. 42
2019 South Atlantic League Leaders	. 43
Low-A East League Directory	. 45
Low-A East Media Contacts	51
Low-A East League Map	. 52
2021 Schedule	. 53

Columbia Fireflies Staff

1640 Freed Street Columbia, SC 29201

Telephone: (803) 726-4487 **Fax:** (803) 726-3126

Email: Info@ColumbiaFireflies.com **Website:** ColumbiaFireflies.com



Owned and Operated By	Hardball Capital
Principal Owner	
Team President	
Executive Vice President	
Senior Vice President- Food and Beverage	Scott Burton
Director of Ticketing	Joe Shepard
Director of Accounting and Baseball Operations	Jonathan Mercier
Director of Marketing	
Director of Special Events	Alyssa Stein
Director of Stadium Operations	Matt Lundquist
Head Groundskeeper	
Assistant Groundskeeper	Morgan Hunter
Account Executive of Corporate Partnerships	Jason Haller
Senior Corporate Account Manager	Jeff Berger
Senior Corporate Account Manager	
Group Sales Executive	
Group Sales Executive	
Reading Program and Ticketing Manager	Ty Jamieson
Stadium Operations Manager	
Graphics Manager	
Digital Content Manager	Travis Brown
Merchandise Manager	
Executive Chef	
Premium Hospitality and Catering Manager	David Schrouder
Food and Beverage Manager	
Broadcasting/Media Relations Manager	
HR/Office Manager	
Marketing and Promotions Intern	Halle West

Segra Park



Address:

1640 Freed Street Columbia, SC, 29201

Dimensions

Left: 319' **Center:** 400' **Right:** 330'

Capacity: 9,902

Grand Opening: April 14, 2016, 4-1 win vs Greenville Drive

Architect: Populous

Playing Surface: Bermuda Grass

Construction Costs: \$37 Million

Video Board: 25 ft. x 50 ft.

Concessions: Four permanent stands, 27 specialty carts

Luxury Suites: 16

Awards: Ballpark Digest's 2016 Ballpark of the Year

Ballpark Digest's Class-A Ballpark of the Decade (2019)

Segra Park Ground Rules

- 1. Any batted ball that is hit over the yellow home run stripe surrounding the outfield (regardless if the ball returns to the field of play after hitting a railing of batter's eye windscreen) shall be declared a **home run**.
- 2. A batted ball that bounces on the field or warning track and hits the railing or the batter's eye windscreen above the yellow home run stripe and returns to the field of play shall be declared a **ground rule double**.
- A batted ball that bounces on the field or warning track in fair territory and hits the railings above the side wall padding shall be declared a ground rule double.
- 4. A live ball (batted, thrown or otherwise) striking any screen or protective netting set on the field-facing wall or railing (e.g., a backstop or protective netting) and rebounding onto the field is a live ball.
- 5. A thrown ball that hits the netting over the dugout or along the seating bowl to each foul pole (outside the break in the dugout netting) is a **dead ball**.
- 6. The top step of the dugout is a **dead ball**. All catches must be made on the warning track, before reaching the top step.
- 7. Any thrown or batted ball that becomes lodged under the bullpen benches or behind the field tarp is a **dead ball**.
- 8. A batted ball that bounces in fair territory becomes lodged under or behind the field tarp is a **dead ball**.
- 9. A catch will not be allowed if a player has placed any footing on the field tarp or the tarp roll, however, a player may lean on or over the field tarp to make a catch.



Media Policies and Information

PRESS CREDENTIALS

Press credentials will be issued only to accredited members of the media. Requests should be mailed, faxed or emailed on company letterhead to Columbia Fireflies Media Relations, 1640 Freed Street, Columbia, SC 29201, faxed to 803-726-3126 or emailed to jkocsis@columbiafireflies. com.

PHOTOGRAPHERS

Photographers will not be allowed on the field or in camera wells this season due to COVID-19 restrictions. They will be allowed to shoot from the stands, concourse or the press box. Any secondary use of any picture, audio description, film/tape, or drawing of an event at Segra Park (including, but not limited to, the use in delayed editorial or non-editorial, advertising, sales promotion or merchandising) by a holder of a media pass is prohibited without prior specific written approval of the Columbia Fireflies Media Relations Department.

CLUBHOUSE

The clubhouse and dugouts will be closed to all media at all times in 2021 due to COVID-19 restrictions. The training room, weight room and players lounge will remain closed to media as well. Media can arrange interviews with contact John Kocsis Jr. (jkocsis@columbiafireflies.com) and record the interviews via a zoom call.

FIELD AND DUGOUTS

Media will not have access to the playing field and dugouts this season due to the COVID-19 pandemic.

INTERVIEWS

Pre-game interviews should be arranged prior to and following Fireflies batting practice on game and practice days. Post-game interviews are available 10 minutes after the game. All interviews will be conducted via zoom in 2021

MEDIA NOTES

Game information and statistics are available in the press box approximately two hours before game time. Anyone needing information earlier should contact the media relations department. Box scores and play-by-play sheets are available in the press box after the game.

MEDIA GUIDES

Columbia Fireflies media guides are available at: milb.com/columbia/team/press-box

Segra Park

Standard Home Game Times

Tuesday-Friday 7:05 PM Saturday 6:35 PM Sunday 5:05 PM

2021 Segra Park Pre-game Schedule

7	:0	5	p.	m	
		1	1.		$\overline{}$

Fireflies Infield	4:00 to 4:15
Fireflies BP	4:15 to 5:15
Visitors BP	5:15 to 6:00
Visitors Infield	6:00 to 6:15
Grounds Crew	6:15 to 7:00

6:35 p.m.

Fireflies Infield	3:30 to 3:45
Fireflies BP	3:45 to 4:45
Visitors BP	4:45 to 5:30
Visitors Infield	5:30 to 5:45
Grounds Crew	5:45 to 6:30

5:05 p.m.

Fireflies Infield	2:00 to 2:15
Fireflies BP	2:15 to 3:15
Visitors BP	3:15 to 4:00
Visitors Infield	4:00 to 4:15
Grounds Crew	4:15 to 5:00

Individual Ticket Prices

4Topps	\$60.00 (includes four seats)
Bullpen Boxes	\$56.00 (includes four seats)
Scout Seats	\$16.00 (sold-out for 2021)
On-Deck Seats	\$14.00 (sold-out for 2021)
Palmetto Citizens FCU All-Star Seats	\$11.00 (dugout) \$12.00 (home)
Home Run Porch	\$10.00
Reserved Seats	\$10.00
Bojangles' Berm	\$5.00

Columbia Media Outlets

Print		
The State Newspaper	Dwayne McLemore	(803) 771-8450
	Lou Bezjak	(803) 771-8419
Television		
WACH-TV (FOX)	Mike Uva	(803) 252-5757
	Matt Dowell	
WIS-TV (NBC)	Rick Henry	(803) 758-1251
	Joe Gorchow	
WOLO-TV (ABC)	Mike Gillespie	(803) 754-7525
	Cam Gaskins	
WLTX-TV (CBS)	Reggie Anderson	(803) 776-3600
	Jolie Starr	
Radio		
WGCV - 620 AM	Tony Jamison	(803) 939-9530
WISW - 1320 AM	Tim Hill	(803) 796-7600
WNKT - 107.5 FM	Tim Hill	(803) 796-7600
WQXL - 1470 AM	Kevin Cohen	(803) 563-8558

Kansas City Royals Top 10 Prospects

MLB.com

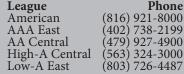
- Bobby Witt Jr. SS 1.
- 2. Daniel Lynch - LHP
- 3. Asa Lacy - LHP
- 4. Jackson Kowar RHP
- 5. Kyle Isbel OF
- 6. Erick Pena OF
- 7. Nick Lofton SS
- 8. Ionathan Bowlan RHP
- Nick Pratto 1B
- 10. Austin Cox LHP

Baseball America

- 1. Bobby Witt Jr. SS
- 2. Daniel Lynch LHP
- 3. Asa Lacy LHP
- 4. Jackson Kowar RHP
- 5. Kris Bubic LHP
- 6. Kyle Isbel OF
- 7. Erick Pena OF
- 8. Nick Lofton SS
- 9. Kevin Smith LHP
- 10. Nick Pratto 1B

Kansas City Royals Organization

Level Team MLB Kansas City Royals AAA Omaha Storm Chasers AA Northwest Arkansas Natu Hi-A Quad Cities River Bandit	
Hi-A Quad Cities River Bandita	s High-A Centr
A Columbia Fireflies	Low-A East













^{*}Italics denotes former Firefly *Italics denotes former Firefly



Columbia Fireflies Field Staff Manager Brooks Conrad

Conrad had a lengthy playing career after being drafted in the eighth round of the 2001 draft by the Houston Astros. He spent six seasons in Minor League Baseball prior to playing parts of six seasons in the majors with Oakland, Atlanta, Milwaukee, Tampa Bay and San Diego.

After retiring as a player, the Southern California-native began coaching in Burlington (NC) in 2017 as the first base coach. The following year, the Arizona State University graduate became Burlington's manager before heading to Lexington to man the helm in 2019.

Kc

The 2021 season will mark his fourth as a member of the Royals Minor League staff.

Minor League Managerial Record										
Year 2018 2019 2021	Team Burlingoton Royals Lexington Legends Columbia Fireflies	League APP SAL A-East	Affiliation KC KC KC	Games 68 138	Wins 25 68	Losses 43 70	Winning % .368 .493			
2 seasons 206 93 113 .451										

MLB Stats														
Year	Team	G	PA	AB	R	Н	2B	3B	HR	RBI	BB	so	SB	AVG
2008 2009 2010 2011 2012 2014	OAK ATL ATL ATL MIL/TB SD	6 30 103 92 49 13	19 58 177 122 105 34	19 54 156 103 98 30	0 7 31 11 6 2	3 11 39 23 13 3	1 1 11 5 5 1	0 2 1 0 0	0 2 8 4 4 1	2 8 33 13 15 2	0 3 16 15 6 3	9 14 45 41 43 27	0 0 5 2 0	.158 .204 .250 .223 .133 .100
6 seas	sons	293	515	460	57	92	24	3	19	73	43	166	7	.200

		1	MiLB I	Playi	ng T	[otal	s		
Year 11 Seasons	-	 	H 1,264	2B 308					AVG .261

Columbia Fireflies Field Staff Pitching Coach Carlos Martinez

Carlos Martinez has been named the pitching coach in his 25th year in the Royals organization. In his last eight years with Kansas City, he has worked as the pitching coach of the Burlington Royals.

After being signed by the Royals in 1997, his playing career stretched until 2000 where he transitioned to coaching at Salcedo in the Dominican Republic in 2001.

He moved state-side after the 2006 season, where he spent two years coaching in Arizona before coaching in Idaho Falls in 2009 prior to his run in Burlington.



Hitting Coach Jesus Azuaje

Azuaje has been a hitting coach for the Royals since 2015, working the last four years at the Low-A level. Prior to that he worked as a Latin American Field Coordinator for Seattle in 2012 and Los Angeles (Dodgers) in 2014.

Azuaje spent six years with the Mariners. He managed the Arizona Mariners in 2010 and 2011, and served as the hitting coach for the Clinton LumberKings.

Azuaje enjoyed a thirteen-year playing career that was highlighted by an Appalachian League All-Star season in 1993 and a Southern League All-Star season in 1999.



Athletic Trainer Gavin Grosh


Groleau is entering his third year with the Royals, after joining the organization in May 2019. In addition to his time as an Athletic Trainer for Kansas City, he gained familiarity with the organization when he was an Intern Athletic Trainer with the Omaha Storm Chasers from 2017-2018.

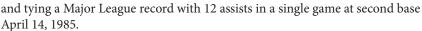
Brad has obtained a Masters of Arts in Exercise Science from University of Nebraska at Omaha and his Bachelors of Science in Athletic Training from McKendree University.

Columbia Fireflies Field Staff Bench Coach Glenn Hubbard

Hubbard is the veteran of the group, and has been in organized baseball since 1975 when he was drafted in the 20th round by the Atlanta Braves.

Born on Hahn Air Force Base in Germany, Hubbard moved to California and then Utah as a high schooler before spending 12 years in the big leagues with Atlanta and Oakland.







After his playing career, the Georgia-resident spent 21-years coaching with the Atlanta Braves, including 12 seasons as Bobby Cox's first base coach from 1999-2010. In 2011, he joined the Kansas City Royals as an Infield Coordinator before a seven-year stint as the bench coach of the Lexington Legends.

Strength and Conditioning Coach Taylor Portman

Taylor is spending his first year with the Fireflies and his second in the Kansas City Royals organization.

He brings a wealth of experience from his time as an Intern Strength and Conditioning Coach at the University of North Carolina at Chapel Hill and the Assistant Strength and Conditioning Coach at East Tennessee State Univerity. He Also was the Strength and Conditioning Coach of Milligan College and in 2018-19 became a Fellow Strength and Conditioning Coach for the United States Olympic Committee.

Adrian Alcantara- RHP

Height: 6-1 Weight: 178 Bats: R Throws: R Born: 8/29/99 Santo Domingo, D.R.

Acquired: Signed as an international free agent March 3, 2017

Minor Leagues: Named Baseball American AZL Rookie All-Star and APP AZL All-Star in 2019... Won AZL Player of the week for the week of June 23, which included a start where he went five perfect innings with a handful of strikeouts against the Bristol Pirates... His 2.57 ERA in 2019 was the sixth-best of any Royals farmhand with at least 10 starts.

Year	Team	League	G	W-L	ERA	IP	Н	R	ER	HR	BB	so	AVG
2018	AZL Royals	AZL	12	1-1	6.04	44.2	49	32	30	4	30	33	.290
2019	IDF/BUR	PIO/APP	13	3-4	2.57	56.0	30	19	16	2	19	61	.155
Totals	3 seasons		38	7-7	3.68	134.2	103	63	55	7	63	127	.213

Elliott Anderson-LHP

Height: 6-3 Weight: 212 Bats: L Throws: L Born: 9/27/97 Cartersville, GA

Acquired: Picked in the 23rd round of the 2019 Draft (KC)

Minor Leagues: Pitched in the Appalachian League following the draft in 2019 and did not allow a run in his first 12.1 innings of work, which spanned his first 10 appearances... Wrung up a career-high four batters three times (7/15, 8/5 and 8/20)...

College: Started off his career at Auburn with an 11-0 record...

Year	Team	League	G	W-L	ERA	IP	Н	R	ER	HR	BB	SO	AVG
2019	Burlington Royals	APP	19	2-2	0.91	29.2	23	6	3	1	12	34	.211
Totals	1 season		19	2-2	0.91	29.2	23	6	3	1	12	34	.211

Ismeal Aquino - RHP

Height: 6-2 Weight: 170 Bats: R Throws: R Born: 9/2/98 Santo Domingo, D.R.

Acquired: Traded from the Oakland Athletics for LHP Jake Diekman

Minor Leagues: Acquired by the Royals at the 2019 trade deadline for their top reliever... Moved from a starting role in 2017 and 2018 to the bullpen for the 2019 season, which led to an increase in fastball velocity. He can hit 98 MPH on the gun and normally sits between 93-97... Tossed 5.1 consecutive scoreless innings in three outings from July 4-13, 2019.

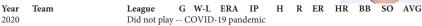
													10
Year	Team	League	G	W-L	ERA	IP	Н	R	ER	HR	BB	SO	AVG
2018	ATH/NAS	AZL/AAA	15	2-2	4.93	34.2	30	22	19	0	26	39	.231
2019	ASGR/ROY	AZL	18	2-2	7.22	28.2	31	29	23	2	18	34	.272
Totals	3 seasons		46	6-5	4 77	109 1	94	72	58	2	79	117	230

A.J. Block- LHP

Height: 6-5 Weight: 218 Bats: L Throws: L Born: 4/16/98 Salt Lake City, UT

Acquired: Signed as an Undrafted Free Agent June 23, 2020

Minor Leagues: Did not play after being signed in 2020 due to the COVID-19 pandemic.... Was drafted twice prior to his senior year at Washington State, once in the 17th round of the 2019 draft by the Detroit Tigers, the other time in the 39th round of the 2015 draft by the Chicago Cubs.



Totals 0 seasons





Tucker Bradley - OF

Height: 6-0 Weight: 206 Bats: L Throws: L Born: 5/6/98 Chickamauga, GA

Acquired: Signed as an Undrafted Free Agent June 23, 2020

Minor Leagues: Did not play in 2020 due to the COVID-19 pandemic

College: Two-way player at the University of Georgia, held a 2.25 career ERA with a pair of saves in 10 relief appearances totalling 12 innings... He also hit .316 in 119 games and went 27-for-33 in stolen base opportunities...

Year Team League G AVG AB R H 2B 3B HR RBI BB SO SB

2020 Did not play -- COVID-19 pandemic

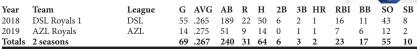
Totals 0 seasons

Gary Camarillo - OF

Height: 6-1 Weight: 157 Bats: R Throws: R Born: 7/5/01 Zulia, VZ

Acquired: Signed as an International Free Agent September 17, 2017

Minor Leagues: Recorded a hit in 10 of 11 games from June 20-July 5, 2019. Scored a run in seven of those 11 games as well... Career-high three hit game June 9 and July 30, 2018 while in the DSL... Finished August 2018 with a .283 average in 15 games that month.



Delvin Capellan - RHP

Height: 6-1 Weight: 167 Bats: R Throws: R Born: 12/6/98 Guayubin, D.R.

Acquired: Signed as an international free agent July 6, 2016

Minor Leagues: Named Burlington's June 2019 Pitcher of the Month after allowing only four earned runs in 15 innings pitched during three starts. At the end of the month, hitters batted just .167 against the righty... In 2017, he was named the Dominican Royals Pitcher of the Year after allowing just three earned runs in 56 innings pitched (a 0.48 ERA) which was good for the lowest single-season mark by a farmhand in Royal's history.

Year	Team	League	G	W-L	ERA	IP	H	R	ER	HR	BB	SO	AVG
2018	AZL Royals	AZL	13	1-5	5.24	55.0	68	36	32	8	11	61	.293
2019	Burlington Royals	APP	12	4-2	4.99	52.1	53	31	29	7	14	53	.262
Totals	3 seasons		37	8-9	3.53	163.1	153	71	64	16	28	162	.243

Luis Cepeda - LHP

Height: 6-1 Weight: 160 Bats: L Throws: L Born: 10/2/00 Santiago, D.R.

Acquired: Signed as an International Free Agent July 4, 2017

Minor Leagues: 61:6 K:BB ratio in 2019 in the DS... Recorded a career-high eight strikeouts in back-to-back outings June 20 and 27, 2019. In four starts that month, he produced a 0.95 ERA... He had a 1.50 ERA that August and set-down 16 batters via the strikeout in just 12 innings of work... Spun 10-consecutive scoreless innings from June 22-July 19 2018 in four appearances (three starts.)

Year	Team	League	G	W-L	ERA	IP	Η	R	ER	HR	BB	SO	AVG
2018	DSL Royals 1	DSL	10	1-0	1.98	27.1	25	6	6	1	9	31	.248
2019	DSL Royals 1/2	DSL	12	5-3	2.37	49.1	42	19	13	4	6	61	.230
Totals	2 seasons		22	6-3	2.23	76.2	67	25	19	5	15	92	.236





Darryl Collins - OF

Height: 6-2 Weight: 185 Bats: L Throws: R Born: 9/16/01 Spijkenisse, NL

Acquired: Signed as an International Free Agent August 26, 2018

Minor Leagues: Reached base safely in each of his first 24 games in the Appalachian League in 2019. Recorded a hit in 23 of those 24 games, including each of his first 14 games. Slashed .398/.472/.548 during the 24-game on-base streak. He had multiple hits in 12 of those 24 games... Ranked as the Royals' 23rd-best prospect according to MLB.com's 2021 preseason rankings.

Year	Team	League	G	AVG	AB	R	Η	2B	3B	HR	RBI	BB	SO	SB
2019	AZL Royals	AZL	48	.320	181	24	58	7	7	0	25	22	30	1
Totals	1 season		48	.320	181	24	58	7	7	0	25	22	30	1



Height: 6-5 Weight: 215 Bats: R Throws: R Born: 12/21/96 Placentia, CA Acquired: Picken in the 14th round of the 2018 MLB Draft

Minor Leagues: After getting out to a slow start to his professional career with the Arizona

League Royals, he crushed the opponent in July, rocking a 1.45 ERA in 18.2 innings with 15 strikeouts in five appearances. His 1.45 ERA was the seventh-best mark in the AZL the month of July 2019...

Year	Team	League	G	W-L	ERA	IP	H	R	ER	HR	BB	SO	AVG
2018	AZL Royals	AZL	13	2-0	3.43	39.1	37	17	15	0	14	42	.243
2019	Idaho Falls Chukars	PIO	11	1-1	4.75	36.0	51	23	19	3	13	37	.323
Totals	2 seasons		24	3-1	4.06	75.1	88	40	34	3	27	79	.284

Luis De Avila - LHP

Height: 5-11 Weight: 160 Bats: L Throws: L Born: 5/29/01 San Estanislao, COL

Acquired: Signed as a Minor League Free Agent November 20, 2019

Minor Leagues: Spent two seasons in the Rockies system. Was suspended 72 games for using Boldenone (PED) prior to his release in September 2019... After struggling in June 2018 in his DSL debut, he settled down and recorded a 1.50 ERA in 12 innings across three starts in July. He allowed just two runs in the stretch and had a 5:1 K:BB ratio.

Year	Team	League	G	W-L	ERA	IP	Н	R	ER	HR	BB	so	AVG
2018	DSL Rockies	DSL	8	2-2	6.16	30.2	31	22	21	2	12	27	.265
2019		Did not play-	Sı	ispende	ed for Pl	ED use							
Totals	2 seasons	. ,	8	2-2	6.16	30.2	31	22	21	2	12	27	.265

Jonah Dipoto -RHP

Height: 6-1 Weight: 225 Bats: R Throws: R Born: 9/3/96 Queens, NY

Acquired: Picked in the 35th round of the 2019 MLB Draft (KC)

Minor Leagues: Didn't allow an earned run in any of his first 13 appearances in the Appalachian League in 2019... In the month of July, he didn't allow an earned run, and compiled an opposing average of .059 and a WHIP of 0.70 in eight games.

Persona	I: Son of Seattle Mariners	general mana	ger,	Jerry I	Dipoto.					- 17	- 6 1		
Year	Team	League	Ğ	W-L	ERA	IP	Η	R	ER	HR	BB	SO	AVG
2019	AZL/BUR	AZL/APP	17	1-2	1.82	29.2	15	9	6	0	11	35	.143
Totals	1 season		17	1-2	1.82	29.2	15	9	6	0	11	35	.143



Burle Dixon - Outfielder

Height: 6-5 Weight: 185 Bats: L Throws: L Born: 10/15/1998 Sacramento, CA

Acquired: Picked in the 18th round of the 2019 MLB Draft (KC)

Minor Leagues: Hit for the cycle August 15, 2019 vs Johnson City. First Royal farmhand to have a cycle since 2018... Had three, three-hit games in July (10, 22 and 31)...

 $\begin{tabular}{ll} \textbf{College}: Attended Cosumnes River Community College in California... He hit .375 his sophomore year... \end{tabular}$

Year	Team	League	G	AVG	AB	R	Н	2B	3B	HR	RBI	BB	SO	SB
2019	Burlington Royals	APP	48	.204	167	23	34	6	3	3	21	20	62	9
Totals	1 season		48	.204	167	23	34	6	3	3	21	20	62	9

Kale Emshoff - Catcher

Height: 6-2 Weight: 228 Bats: R Throws: R Born: 5/2/96 Robstown, TX

Acquired: Signed as an Undrafted Free Agent June 23, 2020

MiLB: Did not play in the 2020 season due to the COVID-19 pandemic.

College: Redshirted his 2019 season at Little Rock Arkansas due to an injury, but was picked to be the Preseason All-Sun Belt Catcher by the conference and ended up starting all 17 games for the Trojans, 13 of which were as a backstop.

Year Team League G AVG AB R H
2020 Did not play -- COVID-19 Pandemic

Totals 1 season



Felix Familia - C

Height: 6-2 Weight: 205 Bats: R Throws: R Born: 10/13/98 Santo Domingo, D.R. Acquired: Signed as an International Free Agent August 26, 2016

Minor Leagues: Hit safely in six of his first seven games in 2017. He hit .381 and had a .423 on-base percentage over the span. His best month from the plate came June 2017 when he hit .276 and had a .371 on-base percentage across 18 games.



Year	Team	League	G	AVG	AB	R	Η	2B	3B	HR	RBI	BB	SO	SB
2018	DSL Royals 1	DSL	54	.207	121	14	25	1	0	0	9	27	16	4
2019	AZL Royals	AZL	20	.200	60	5	12	4	0	0	2	5	19	1
Totals	3 seasons		120	0.205	331	32	68	14	0	0	29	43	81	7

A.J. Franklin -LHP

Height: 6-1 Weight: 180 Bats: L Throws: L Born: 8/18/96 Nashville, TN

Acquired: Picked in the 17th round of the 2019 MLB Draft (KC)

Minor Leagues: Made 13 appearances with the Burlington Royals after pitching in more than one game for the first time in his college career, and finished his first professional season with an 8.06 ERA in 22.1 innings across 13 appearances.



Year	Team	League	G	W-L	ERA	IP	Η	R	ER	HR	BB	SO	AVG
2019	Burlington	APP	13	1-1	8.06	22.1	22	21	20	4	19	23	.268
Totals	1 season		13	1-1	8.06	22.1	22	21	20	4	19	23	.268

Heribert Garcia - RHP

Height: 6-0 Weight: 190 Bats: R Throws: R Born: 10/2/1999 Bolivar, VZ

Acquired: Signed as an International Free Agent March 31, 2018

Minor Leagues: Was named the Royals' DSL Pitcher of the Month for July 2018. During that month, he allowed just two runs in 20.2 innings, allowed the fewest walks (one) in the DSL and had the third-best strikeout-to-walk ratio (15:1) in the DSL... July 21, 2019 the righty tied a career-high with seven punchouts in just 4.1 innings of work.

										-		/35	
Year	Team	League	G	W-L	ERA	IP	Н	R	ER	HR	BB	SO	AVG
2018	DSL Royals 1	DSL	11	4-2	0.94	47.2	19	7	5	1	7	44	.119
2019	AZL/BUR	AZL/APP	14	6-4	3.75	62.1	66	34	26	5	12	52	.267
Totals	2 seasons		25	10-6	2.54	110.0	85	41	31	6	19	96	.209

Maikel Jose Garcia - SS

Height: 6-0 Weight: 145 Bats: R Throws: R Born: 3/3/00 La Sabana, VZ

Acquired: Signed as an International Free Agent July 27, 2016

Minor Leagues: Named Appalachian League Player of the Week August 4, 2019. He had a seven-game hitting streak that began August 3 and lasted until August 10. He had multiple hits in six of those seven games, including a three-hit game where he drove in three runs and was walked a pair of times August 4 at Kingsport.



Year	Team	League	G	AVG	AB	R	Η	2B	3B	HR	RBI	BB	SO	SB
2018	DSL/AZL Royals	DSL/AZL	52	.222	185	23	41	5	1	0	11	23	45	20
2019	IDF/BUR	PIO/APP	57	.284	229	42	65	8	4	1	35	25	40	19
Totals	3 seasons		15	7.247	571	79	141	14	6	1	53	60	98	48

Herard Gonzalez - SS

Height: 5-11 Weight: 167 Bats: S Throws: R Born: 5/16/01 Villa Vasquez, D.R.

Acquired: Signed as an International Free Agent July 6, 2017

Minor Leagues: Logged an 11-game hitting streak from August 6-20 where he went 17-41 (.414), recorded six multi-hit games and had a five-game RBI streak from August 11-16... Finished the season with a career-best .308 average, and hit .329 in the final month of the season



Year	Team	League	G	AVG	AB	R	Н	2B	3B	HR	RBI	BB	SO	SB
2018	DSL Royals 1	DSL	55	.216	167	28	36	4	0	1	15	24	42	22
2019	AZL Royals	AZL	48	.308	159	28	49	1	2	3	24	31	37	3
Totals	2 seasons		103	3.261	326	56	85	5	2	4	39	55	79	25

Ben Hernandez -RHP

Height: 6-2 Weight: 205 Bats: R Throws: R Born: 7/1/01 Chicago, IL

Acquired: Picked in the second round of the 2020 MLB Draft (KC)

Minor Leagues: Did not play in 2020 due to the COVID-19 pandemic... Selected 41st overall out of De La Salle Institute and heralded by scouts as having one of the top changeups of the draft. Pairs a mid-90's fastball with the change-up.

High School: Finished 2019 with a 4-2 record with 67 strikeouts in only 45 innings...

Year Team League G W-L ERA IP H Ř ER HR BB SO A

2020 Did not play -- COVID-19 Pandemic

Totals 0 seasons



Omar Hernandez - C

Height: 5-11 Weight: 170 Bats: R Throws: R Born: 12/10/01 La Habana, CU Acquired: Selected by the Mets in the 23rd round of the 2019 MLB First Year Player Draft

Minor Leagues: Recorded six hits and scored five runs in his first three games in the Appalachian League as a 17-year-old... Started a 10-game hitting streak July 10, 2019 where he hit .400 and scored eight runs. The streak ended July 27, but his on-base percentage for the month was .407, his highest mark of the season.



Year	Team	League	G	AVG	AB	R	Η	2B	3B	HR	RBI	BB	SO	SB
2019	AZL Royals	AZL	36	.290	131	21	38	7	1	0	16	8	20	2
Totals	1 season		36	.290	131	21	38	7	1	0	16	8	20	2

Gage Hughes - SS

Height: 6-1 Weight: 170 Bats: S Throws: R Born: 8/15/99 Portsmouth, OH Acquired: Picked in the 24th round of the 2018 MLB Draft (KC)

Minor Leagues: Missed 2019 season after having ankle surgery... Career-high three hit game at Cubs 2 July 23, 2018. Finished the contest with a pair of doubles, a walk and three runs scored in five at-bats.

Personal: Hit .461 as a senior in high school. He scored a state-best 68 runs as a senior

RBI BB so SB Year League G AVG AB R H 26 .208 2018 11 20 6 25 5 **AZL Royals** AZL 2 Did not play -- Injury

Totals 1 season 26 .208 96 11 20 6 2 0 7 6 25 5

Rubendy Jaquez - 3B

Height: 5-11 Weight: 174 Bats: S Throws: R Born: 2/13/99 Salcedo, D.R.

Acquired: Signed as an International Free Agent September 7, 2015

Minor Leagues: Played all four infield positions in 2018 and put together a .303/.389/.448 slash as a 19-year-old in the Pioneer League. Stole 18 bags in 25 attempts... Played 114 games in the South Atlantic League in 2019 and was able to reach base safely 32% of the time.



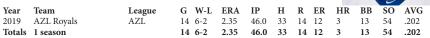
Year	Team	League	G	AVG	AB	R	Н	2B	3B	HR	RBI	BB	so	SB
2018	AZL/IDF	AZL/PIO	55	.316	196	32	62	8	3	4	32	28	40	18
2019	Lexington Legends	SAL	114	.243	403	65	98	20	3	6	44	44	102	30
Totals	4 seasons		278	3.263	938	136	247	41	8	11	103	126	203	72

Woo-Young Jin - RHP

Height: 6-2 Weight: 210 Bats: R Throws: R Born: 2/5/01 Seoul, South Korea

Acquired: Signed as an International Free Agent August 24, 2018

Minor Leagues: Fangraphs ranks Jin as the Royals' 43rd-best prospect... In his final 10 appearances of 2019, he posted a 1.95 ERA across 32.1 innings and 38 punchouts... Career-high eight k's in only four innings June 23, 2019 at AZL Brewers... Five one-hit innings at Cubs2 set longest scoreless outing of the year.



Rylan Kaufman - LHP

Height: 6-4 Weight: 190 Bats: L Throws: L Born: 6/23/99 Galveston, TX

Acquired: Picked in the 12th round of the 2018 MLB Draft (KC) $\,$

Minor Leagues: After an injury sidelined him for much of the 2019 season, he wasn't able to compete in 2020 due to the COVID-19 pandemic. In his brief time in professional baseball, he has a 5.40 ERA over 15 innings sandwiched between 2018 and 2019.

College: Attended San Jacinto College, the same school that Roger Clemon went to.

Year	Team	League	G	W-L	ERA	IP	Η	R	ER	HR	BB	SO	AVG
2018	AZL/IDF	AZL/PIO	4	0-1	3.86	7.0	6	5	3	0	2	8	.214
2019	IDF/BUR	PIO/APP	2	0-1	6.75	8.0	8	6	6	0	6	3	.267
Totals	2 seasons		6	0-2	5.40	15.0	14	11	9	0	8	11	.241

Emilio Marquez - LHP

Height: 5-8 Weight: 170 Bats: L Throws: L Born: 4/28/98 Upata, VZ

Acquired: Signed as an Undrafted Free Agent March 4, 2018

Minor Leagues: Won the 2019 Royals Pitcher of the Year Award for the AZL Royals. The lefty k'd 63 batters in 46.2 innings compared to just seven walks. Opponents hit just .217 against him and he received a chance to compete in the South Atlantic League for one appearance in Lexington prior to the end of the season. He didn't disappoint, the southpaw fanned four batters in 3.2 innings and allowed just one run to cross.

	Team				ERA		Н	R	ER	HR	BB	SO	AVG
2018	DSL Royals 1	DSL	9	2-0	0.61	14.2	9	3	1	0	3	20	.180
2019	AZL/LEX	AZL/SAL	14	5-2	2.50	50.1	44	17	14	3	8	67	.224
Totals	2 seasons		23	7-2	2.08	65.0	53	20	15	3	11	87	.215

Wyatt Mascarella - C

Height: 6-3 Weight: 215 Bats: R Throws: R Born: 10/6/96 Elkton, MD

Acquired: Signed as an Undrafted Free Agent June 22, 2019

Minor Leagues: Career-high three hit game at Missoula August 20, 2019. He tallied a pair of doubles and scored two runs in his best game at the plate as a pro.

College: Attended St. John's in New York for a pair of season. He was named to the 2018/19 Big East First Team... In '19. Wyatt walked 40 times, which was 10th-most at St. John's.

Dig Las	11 11 3t 1 Caiii iii 17, 11	yatt wantcu 10	UIIII	,o, WIIIC	II W CLC	100	11-1110	or ar i	ot. jo	11113.				
Year	Team	League	G	AVG	AB	R	Н	2B	3B	HR	RBI	BB	SO	SB
2019	Idaho Falls Chukars	PIO	20	.194	67	11	13	4	0	1	6	9	33	0
Totals	1 season		20	.194	67	11	13	4	0	1	6	9	33	0

Brady McConnell - SS

Height: 6-3 Weight: 195 Bats: R Throws: R Born: 5/24/98 Hanover, PA

Acquired: Picked in the fourth round of the 2019 MLB Draft (KC)

Minor Leagues: Ranked the 20th-best prospect in the Royals system by MLB.com prior to the 2021 season... Started his career with a 10-game hitting streak between the Arizona League Royals and the Idaho Falls Chuckers. He hit .384 (15-39) during that stretch and tallied four consecutive multi-hit games with a double from June 29-July 3, 2019.

Year	Team	League	G	AVG	AB	R	Н	2B	3B	HR			so	
2019	AZL/IDF	AZL/PIO	40	.213	160	28	34	13	1	5	23	15	68	5
Totals	1 season		40	.213	160	28	34	13	1	5	23	15	68	5





Jake Means - 3B

Throws: R Born: 4/14/96 Olathe, KS Height: 6-2 Weight: 215 Bats: R

Acquired: Picked in the 22nd round of the 2019 MLB Draft (KC)

Minor Leagues: Had seven hits in three games from July 5-8, 2019 and finished 7-for-12 (.583) in those contests... Hit .267 in July and reached base safely just over 45 percent of the time, largely because he drew 18 walks in 25 games that month...

Personal: Brother, John Means, pitches for the Baltimore Orioles.

Year	Team	League	G	AVG	AB	R	Η	2B	3B	HR	RBI	BB	so	SB
2019	Burlington Royals	APP	60	.267	210	41	56	11	1	5	29	36	51	2
Totals	1 season		60	.267	210	41	56	11	1	5	29	36	51	2

Juan Carlos Negret - OF

Throws: R Born: 6/19/99 La Habana, CU Weight: 190 Bats: R

Acquired: Signed as a Minor League Free Agent June 19, 2018

Minor Leagues: Spent a season in the Atlanta Braves system before electing free agency after spending the 2017 season in the Dominican Summer League. The outfielder averaged .264 in 50 contests... In 2019 he bounced between the Lexington Legends and the Idaho Falls Chukars, launching a career-high 19 homers and adding another 20 doubles while driving in 63 RBI in 107 games.



Year	Team	League	G	AVG	AB	R	Н	2B	3B	HR	RBI	BB	SO	SB
2018	Burlington Royals	APP	54	.224	201	30	45	11	1	9	32	13	60	3
2019	LEX/IDF	SAL/PIO	107	.216	384	56	883	20	0	19	63	31	131	7
Totals	3 seasons		211	.229	759	117	174	45	2	30	105	71	238	33

Cruz Noriega - RHP

Weight: 175 Bats: R Throws: R Born: 10/1/97 Porlamar, VZ

Acquired: Signed as an International Free Agent January 30, 2018

Minor Leagues: Logged a 13-inning scoreless streak in three appearances from July 1-14, 2019 for the Burlington Royals. Over the stretch he had 10 strikeouts while allowing only nine hits. Transitioned into a starting role in 2019 after going 3-for-3 in save opportunities in the DSL in 2018.



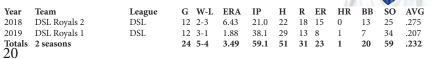
Year	Team	League	G	W-L	ERA	IP	Н	R	ER	HR	BB	SO	AVG
2018	DSL Royals 1	DSL	14	2-4	4.18	32.1	33	19	15	0	8	30	.262
2019	AZL Royals	AZL	13	3-3	5.11	44.0	55	29	25	2	17	37	.313
Totals	2 seasons		27	5-7	4.72	76.1	88	48	40	2	25	67	.291

Luilly Ovalle - RHP

Throws: R Height: 6-3 Weight: 170 Bats: R Born: 10/13/00 Santo Domingo, D.R.

Acquired: Signed as an International Free Agent September 6, 2017

Minor Leagues: Did not give up an earned run in August 2019, lobbing 8.2 innings in three appearances (one start), fanning 11 batters and allowing just seven to reach base safely... Worked 12 consecutive scoreless innings in three appearances from July 9-July 20. The stretch dropped his ERA from 3.29-to-1.75.





Anderson Paulino - RHP

Height: 6-2 Weight: 200 Bats: R Throws: R Born: 9/12/98 Palenque, D.R.

Acquired: Signed as an International Free Agent August 22, 2018

Minor Leagues: Won the Royals' Organizational Pitcher of the Month for the Arizona League Royals in June 2019. During that time, he started three games and allowed just three runs in 12 innings. On Opening Day, he fanned five batters in four scoreless frames. His career-high in strikeouts came in an outing June 28, where he spun four innings and punched out seven hitters.

Year	Team	League	G	W-L	ERA	IP	Н	R	ER	HR	BB	so	AVG
2018	DSL Royals 1	DSL	8	1-3	7.47	15.2	18	15	13	0	10	11	.286
2019	AZL Royals	AZL	14	3-0	4.90	60.2	75	38	33	5	24	44	.305
Totals	2 seasons		22	4-3	5.42	76.1	93	53	46	5	34	55	.301

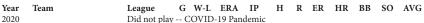
Walter Pennington - LHP

Height: 6-2 Weight: 205 Bats: L Throws: L Born: 4/14/98 Broomfield, CO

Acquired: Signed as an Undrafted Free Agent August 24, 2020

Minor Leagues: Did not play in 2020 due to the COVID-19 Pandemic

College: Broke the Colorado School of Mines single season records for innings pitched (92.1) and tied the school record for most wins in a season (10). He finished his career as an Oredigger with a 24-10 record in 51 appearances, 30 of which were starts.



Totals 0 seasons

Zack Phillips - LHP

Height: 6-0 Weight: 170 Bats: L Throws: L Born: 7/11/98 Texarkana, TX

Acquired: Selected by the Mets in the 15th round of the 2019 MLB First Year Player Draft

Minor Leagues: In July 2019, he went 4-0 with a 1.10 ERA in 16.1 innings across nine ap-

pearances. He fanned 14 batters and kept a 0.98 WHIP and a .206 opposing batting average in that span... He spun 15.1 consecutive scoreless innings from July 14 to August 13.

College: Started first combined no-hitter in Ole Miss program history March 20, 2019

Year Team League G W-L ERA IP H R ER HR BB SO

2019 Burlington Royals APP 20 4-1 2.15 37.2 29 11 9 2 10 29

2019 Burlington Royals APP 20 4-1 2.15 37.2 29 11 9 2 10 29 .212 Totals 1 season 20 4-1 2.15 37.2 29 11 9 2 10 29 .212

Guillermo Quintana - C

Height: 6-1 Weight: 180 Bats: R Throws: R Born: 3/16/01 Cartagena, COL Acquired: Signed as an International Free Agent July 14, 2017

Minor Leagues: Named DSL Royals 1 Player of the month in June 2019. After hitting .346 with DSL Royals 2 in his first 12 games of the month, he got the call up to Royals 1 where he played 10 games in June. In those 10 games, he batted .345 (10-for-39) with two homers, the only two of his career, and six RBI. If that weren't enough, in his final three games of the season he went 7-for-10 from the dish and finished the month with a .474 OBP.

Year	Team	League	G	AVG	AB	R	Н	2B	3B	HR	RBI	BB	SO	SB
2018	DSL Royals 1/2	DSL	57	.276	181	15	50	2	0	0	19	19	36	5
2019	DSL Royals 2/1	DSL	60	.284	190	22	54	17	0	2	33	32	30	5
Totals	2 seasons		117	7.280	371	37	104	19	0	2	52	52	66	10





AVG

Omar Rodriguez - C

Venezuela

Height: 6-1 Weight: 190 Bats: R Throws: R Born: 4/9/00

Acquired: Signed as an International Free Agent August 10, 2017

Minor Leagues: Started the 2019 season with a 17-game on-base streak where he collected two three-hit games and slashed .356/.431/.491. During the month of June, he hit .333 and had 10 walks in 69 at-bats. He hit his first career home run during the streak as well, June 17 at the DSL Athletics 1. The shot pushed up his batting average to .378

Year	Team	League	G	AVG	AB	R	Η	2B	3B	HR	RBI	BB	SO	SB
2018	DSL Royals 1/2	DSL	34	.227	88	7	20	6	0	0	10	6	25	2
2019	DSL Royals 1	DSL	52	.272	173	8	47	11	0	2	17	21	47	1
Totals	2 seasons		86	.257	261	15	67	17	0	2	27	27	72	3

Ashe Russell - RHP

Throws: R Born: 8/28/98 Indianapolis, IN Height: 6-4 Weight: 201 Bats: R

Acquired: Picked in the first round (21st overall) of the 2015 MLB Draft (KC)

Minor Leagues: Has not pitched in a professional game since 2016. Took 2017 and 2018 off to handle some personal issues, did not pitch in 2019 after having Tommy John surgery and could not compete in 2020 due to the pandemic. Has pitched in 13 games since being drafted out of high school and signing a \$2 million bonus with the Royals.



Year	Team	League	G	W-L	ERA	IP	Н	R	ER	HR	BB	SO	AVG
2015	Burlington Royals	APP	11	0-3	4.21	36.1	32	18	17	8	13	24	.235
2016	AZL Royals	AZL	2	0-1	9.00	2.0	1	2	2	0	2	1	.200
Totals	2 seasons		13	0-4	4.46	38.1	33	20	19	8	15	25	.234

Matt Schmidt - 3B

Throws: R Born: 1/15/97 Parker, CO Height: 6-2 Weight: 210 Bats: R

Acquired: Signed as an Undrafted Free Agent June 23, 2020

Minor Leagues: Did not play in the 2020 season due to the COVID-19 pandemic.

College: Hit his first-career homer in the eighth to put the Wolverines ahead of 2nd-ranked Vanderbilt February 14 during his red-shirt senior season (2020). It was labeled "The

Biggest Hit of the Season" by MLive.com

Team G AVG AB R H 2B 3B HR RBI BB Year 2020

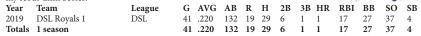
Did not play -- COVID-19 Pandemic

Totals 0 seasons

Rothaikeg Seijas

Weight: 170 Bats: R San Felipe, VZ Acquired: Signed as an International Free Agent July 25, 2018

Minor Leagues: Had one homer in his only season in professional baseball (as a 16-yearold in 2019). That home run from August 19, 2019 was the longest homer of any Royals farmhand, a 456-foot blast, according to Minor League Graphs. Continued to play against older talent in the Arizona Fall League, and impressed scouts, according to Royals Academy scout Clint Scoles.

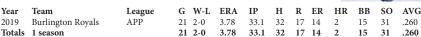




Patrick Smith - LHP

Height: 6-2 Weight: 215 Bats: L Throws: L Born: 10/14/96 Elk Grove, IL Acquired: Picked in the 33rd round of the 2019 MLB Draft (KC)

Minor Leagues: Ended the season on a tear. After giving up six earned runs in 0.2 innings pitched in his first appearance of July, ballooning his ERA to 6.20, he rebounded and worked eight consecutive scoreless outings, tallying 13 strikeouts in as many innings. The southpaw saw his season WHIP drop by .41 and his ERA drop by 2.42 during that span.



Matthew Stil - RHP

Height: 6-3 Weight: 190 Bats: R Throws: R Born: 7/5/00 Marlton, NJ

Acquired: Picked in the 21st round of the 2019 MLB Draft (KC)

Minor Leagues: Held Tossed 10 innings in nine appearances in 2019. Struck out 15 batters in that time, but also walked 10 in the AZL... Twirled an immaculate inning against the AZL Indians July 11, 2019...

College: Spent one year at Rowan College at Glouster County Junior College.

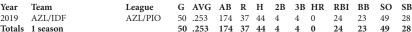
G W-L BB League ÉRA R ER HR SO AVG 2019 AZL Royals AZL 0 - 36.30 10.0 7 2 10 15 .257 Totals 1 season 0 - 36.30 10.0 11 7 2 10 15 .257

Tyler Tolbert - SS

Height: 6-0 Weight: 160 Bats: R Throws: R Born: 1/27/98 Birmingham, AL

Acquired: Picked in the 13th round of the 2019 MLB Draft (KC)

Minor Leagues: Swiped a career-high three bags twice against the AZL White Sox, once July 7, 2019, the other time was August 19, 2019... He finished the season with 26 stolen bases in 41 games and was not caught stealing once... Received the call-up to Idaho Falls in late-August and played 9 games, during that time, he tripled in three consecutive games from September 3-September 5.



Samuel Valerio - RHP

Height: 6-4 Weight: 220 Bats: R Throws: R Born: 10/8/01 Santo Domingo, D.R. Acquired: Signed as an International Free Agent July 6, 2018

Minor Leagues: Ranked as the Royals' 37th-best prospect according to Royals Reporter... Generated buzz after altering his delivery and getting clocked at 101 MPH at age 18. After his first appearance in the DSL, he strung together 20 innings and allowed just four runs off 11 hits. He fanned 24 hitters during that stretch. Wrung-up a career-high two innings against the DSL Astros July 23 and in three one-hit innings against DSL Tampa Bay 1.

-	. ,												
Year	Team	League	G	W-L	ERA	IP	Η	R	ER	HR	BB	SO	AVG
2019	DSL Royals 1	DSL	11	3-1	4.62	25.1	23	19	13	1	13	31	.240
Totals	1 season		11	3-1	4.62	25.1	23	19	13	1	13	31	.240





Chase Wallace - RHP

Height: 6-2 Weight: 195 Bats: R Throws: R Born: 11/13/98 Sevierville, TN

Acquired: Signed as an Undrafted Free Agent June 23, 2020

Minor Leagues: Has not played after being signed due to the COVID-19 pandemic.

College: Started the 2020 season strong, with a 3.50 ERA and a career-high 18 strikeouts before the season was canceled... He fanned a career-high seven batters against Round Rock February 22

Year Team League G W-L ERA IP H R ER HR BB SO AVG

2020 Did Not Play -- COVID-19 Pandemic

Totals 0 seasons



Height: 6-2 Weight: 215 Bats: R Throws: R Born: 8/20/97 Lee's Summit, MO Acquired: Picked in the 34th round of the 2016 MLB Draft (KC)

Minor Leagues: Transitioned back to a starter's role in 2019, after only starting one game in 2018. He locked down a 4.55 ERA in 63.1 frames with the Idaho Falls Chuckars while setting down 77 batters via the strikeout... He closed out the season strong, allowing only three runs in his last 15 innings of work across three outings (1.80 ERA).



Year	Team	League	G	W-L	ERA	IP	H	R	ER	HR	BB	SO	AVG
2018	Idaho Falls Chukars	PIO	11	1-2	10.42	38.0	54	44	44	10	29	36	.333
2019	Idaho Falls Chukars	PIO	13	4-3	4.55	63.1	72	43	32	6	27	77	.288
Totals	4 seasons		4	9-11	6.11	175.1	201	138	119	21	90	173	.288

Marlin Willis - LHP

Height: 6-4 Weight: 190 Bats: L Throws: L Born: 6/5/98 Decatur, GA

Acquired: Picked in the 18th round of the 2017 MLB Draft (KC)

Minor Leagues: Selected out of high school and given a \$250,000 signing bonus to lure him away from a commitment to Georgia State. He split 2019 between Idaho Falls and Burlington, and finished the season with a 3-1 record and a 2.72 ERA in 12 games, five of which were starts... He finished his final month of the season with a 1.47 ERA in 18.1 innings where he struck out 21 batters.



Year	Team	League	G	W-L	ERA	IP	Η	R	ER	HR	BB	SO	AVG
2018	Burlington Royals	APP	11	3-5	8.38	38.2	49	40	36	5	34	32	.310
2019	IDF/BUR	PIO/APP	12	3-1	2.72	49.2	35	17	15	4	28	49	.201
Totals	3 seasons		31	7-7	4.92	109.2	106	69	60	9	67	94	.254

Kaito Yuki - RHP

Height: 6-3 Weight: 170 Bats: R Throws: R Born: 5/12/02 Tondabayashi, JP

Acquired: Signed as an International Free Agent July 8, 2018

Minor Leagues: Signed with the Royals as a 16-year-old from the same town as Yu Darvish. Chose to forgo high school to sign his \$322,500 bonus and is believed to be the youngest Japanese player to sign with a Major League team. He did not play in affiliated games in 2019, because the Royals wanted him to build up his body and in 2020 the pandemic forced all play to halt.



Year Team League G AVG AB R H 2B 3B HR RBI BB SO SE
2019 Did not play -- Conditioning

2020 Did not play -- COVID-19 Pandemic

Totals 0 seasons



Kansas City 2020 Draft Results

Round	Pick	Player	School	POS	B/T	DOB
1	4	Asa Lacy	Texas A&M	LHP	L/L	06/02/99
CBA	32	Nick Loftin	Baylor	SS	R/R	09/25/98
2	41	Ben Hernandez	De La Salle Institute (IL)	RHP	R/R	07/01/01
3	76	Tyler Gentry	Alabama	OF	R/R	02/01/99
4	105	Christian Chamberlain	Oregon State	LHP	L/L	07/20/99
5	135	Will Klein	Eastern Illinois	RHP	R/R	11/28/99



Fireflies 2019 Season Recap

The 2019 Columbia Fireflies season was marked by developmental successes leading to 13 promotions to St. Lucie.

The New York Mets sent some of their top prospects to the Palmetto State to start the 2019 season, including Ronnie Mauricio, Shervyen Newton, Mark Vientos and Simeon Woods-Richardson. This young group struggled out of the gates, finishing April with an 8-16 record and hitting .208 as a team.

While the Fireflies record would not improve, the hitting came around as the season progressed. Columbia finished the first half with a 24-42 record but were represented by Mauricio in the South Atlantic League All-Star game in Charleston,

WV in June. The young shortstop doubled and scored as a pinch-hitter for the Southern team.

The 18-year-old proved to be a force at the top of the line-up too. Mauricio played in 116 games for the Fireflies, tallying 29 extra-base hits to

go along with a .268 average, which complemented a Fireflies franchise-record 126 hits. He surpassed J.C. Rodriguez's 2016 total of 111 August 6 in the third inning of a game at Municipal Stadium against the Hagerstown Suns.

While Mauricio stole the show at Segra Park in 2019, there were some great players outside of the spotlight. Allan Winans finished with the second-most saves in club history, 11, in 13 opportunities. In addition to that, Vientos put up some incredible power numbers. The third baseman finished with the second-most homers (12) and RBI (62) in a single season for a Firefly player.

There were many team marks that were reached for the first time as well. Columbia swept the Suns in a four-game set from August 3-6, marking the Fireflies first-ev-

er four-game sweep on the road. During Segra Park's Independence Day Celebration July 3, the home team pounced with a franchise-record eight run first, collecting nine hits to put away the Greenville Drive early. 13 batters came to the plate in the first frame of the 9-2 victory in front of 7,872.

While that was certainly the greatest start to a game in Fireflies history, some would argue it's all about how you finish the game. The Fireflies also orchestrated their greatest ninth inning comeback in team history. They were trailing 6-2 entering the top of the ninth inning June 24 in Lexington, but the offense scratched six runs on the board, utilizing a Hayden Senger two-run double to deliver the knockout

punch in an 8-6 victory over the Legends.

Columbia also scored the winning run while down to their final out against the Hickory Crawdads April 18. Five consecutive Fireflies reached base

safely, including Walter Rasquin, who walked it off for the first time in 2019 at Segra Park.

There were a few firsts in Firefly history as well. Mark Vientos hit the Fireflies first inside the park home run at Segra Park July 12 against the Charleston RiverDogs. In addition to that, Thomas Szapucki and Tyler Megill carried a no-hitter 25 of 27 outs vs the Crawdads June 28. Despite a double in the ninth, Billy Oxford was able to get the remaining two outs, allowing just one hit in the ball game. The three pitchers combined for a line that saw nine strikeouts, three walks and just a single hit.

There was a lot to be excited about in 2019, but with 2020 right around the corner, there will be new memories and records broken at Segra Park. For tickets or more information, call 803-726-4487 or visit columbiafireflies.com.

27

Fireflies 2019 Regular Season Results

Data/ODD	TAT/T	Score	Winning Ditches	Looing Ditchou	Carro	Doc	Attn	Time
Date/OPP 4/4 vs CHS	L	2-1	Winning Pitcher	Losing Pitcher Woods-Richardson (0-1)	McGarrity (1)	Rec 0-1	Attn. 6,325	<u>Time</u> 2:43
4/4 vs CHS 4/5 vs CHS	L	6-1	Contreras (1-0) Semple (1-0)	Butto (0-1)	McGarrity (1)	0-1	3,753	2:43
4/6 vs CHS	W	3-2	Hutchinson (1-0)	Orosco (0-1)	Zabaleta (1)	1-2	5,625	2:30
4/7 vs CHS	L.	7-2	Higgins (1-0)	James (0-1)	Zavaicia (1)	1-2	4,001	3:09
4/8 vs ROM	W	7-4	Nunez (1-0)	Rangel (0-1)	Viall (1)	2-3	1,303	3:02
4/9 vs ROM	**	7-4	PPD to 5/13 Rain	Ranger (0-1)	vian (1)	2-3	1,505	3.02
4/10 vs ROM	W	2-0	Taveres (1-0)	Kingham (1-1)	Zabaleta (2)	3-3	6,351	2:25
4/11 @ LEX	I.	14-3	Haake (1-1)	Butto (0-2)	Martinez (1)	3-4	3,237	2:43
4/12 @ LEX	Ĺ	8-4	Bubic (1-0)	Vilera (0-1)	-	3-5	3,426	2:52
4/13 @ LEX	Ĺ	3-1	Gray (1-0)	James (0-2)	Bowlan (1)	3-6	3,453	2:49
4/14 @ LEX	W	12-5	Nunez (2-0)	Cox (0-2)	-	4-6	1,841	3:02
4/15 @ ROM	W	3-2	Taveras (2-0)	Hoekstra (0-1)	Mitchell (1)	5-6	1,620	2:31
4/16 @ ROM	L	8-1	Montilla (1-0)	Viall (0-1)	-	5-7	1,943	2:31
4/17 @ ROM	W	2-1	Vilera (1-1)	Olague (1-2)	Zabaleta (3)	6-7	1,037	2:44
4/18 vs HIC	W	4-3	Moreno (1-0)	Engler (1-1)	-	7-7	4,818	3:10
4/19 vs HIC			PPD to 4/20 Rain	8 ,				
4/20 vs HIC-1	L	3-2 (8)	Anderson (1-1)	Taveres (2-1)	-	7-8	-	2:45
4/20 vs HIC-2	L		King (1-1)	Nunzez (2-1)	-	7-9	4,160	2:01
4/22 @ WV	L	5-0	Chandler (2-0)	Butto (0-3)	-	7-10	1,399	2:36
4/23 @ WV	L	10-3	Inman (3-0)	Vilera (1-2)	-	7-11	1,301	3:01
4/24 @ WV	L	2-1	Casetta-Stubbs (1-0)	James (0-3)	Hoffman (2)	7-12	1,249	2:17
4/25 @ CHS	L	5-3	Bies (1-1)	Woods-Richardson (0-2)	Hutchinson (1)	7-13	3,992	2:40
4/26 @ CHS	L	8-3	Gil (1-1)	Taveras (2-2)	Semple (3)	7-14	4,732	2:41
4/27 @ CHS	W	7-2	Nunez (3-1)	Medina (0-2)	-	8-14	4,661	3:00
4/28 @ CHS	L	3-0	Vizcaino (2-1)	Kisena (0-1)	Brito (1)	8-15	3,620	2:39
4/30 vs DEL	L	6-3	Peralta (1-0)	James (0-4)	-	8-16	2,699	3:01
5/1 vs DEL	L	8-5	Guance (1-0)	Woods-Richardson (0-3)	Naughton (5)	8-17	4,578	3:23
5/2 vs DEL	L	1-0	Knight (3-0)	Oxford (0-1)	De La Rosa (1)	8-18	3,913	2:31
5/3 vs LEX	L	5-2	James (1-0)	Taveras (2-3)	Hinton (2)	8-19	5,296	3:06
5/4 vs LEX	L	11-1	Gray (2-2)	Hutchinson (1-1)	-	8-20	5,543	3:01
5/5 vs LEX	W	3-1 (7)	Holderman (1-0)	Bowlan (1-2)	Kisena (1)	9-20	4,341	1:55
5/6 vs LEX	L	7-6	Cox (1-3)	Woods-Richardson (0-4)	Dye (2)	9-21	2,152	3:25
5/8 @ CHS	L	7-1	Orozco (3-2)	Butto (0-4)	-	9-22	2,955	2:32
5/9 @ CHS	L	6-3	Munoz (1-1)	Taveras (2-4)	- > (: 1 11 (a)	9-23	4,192	2:42
5/10 @ CHS	W	3-1	Holderman (2-0)	Gil (1-2)	Mitchell (2)	10-23	5,487	2:25
5/11 vs ROM	W		James (1-4)	Riley (1-5)	- - (1)	11-23	4,288	1:50
5/12 vs ROM	L	11-0	Javier (1-2)	Woods-Richardson (0-5)	Mejia (1)	11-24 12-24	1,787	2:43 1:49
5/13 vs ROM-		2-1	Mitchell (1-0)	Rangel (2-2)	- M-=:11 (1)		2 0 4 2	
5/13 vs ROM-	ZW L	6-1 3-2	Moreno (2-0)	Woods (0-1)	Megill (1)	13-24 13-25	3,842	2:28
5/14 @ AUG 5/15 @ AUG	W	3-2	Winn (2-2) Holderman (3-0)	Taveras (2-5) Rivera (1-2)	Ozoria (1) Hutchinson (1)	14-25	3,969 2,719	2:29
5/16 @ AUG	W	5-3	Mitchell (2-0)	Walker (1-1)		15-25	5, 211	3:21
5/17 @ ROM	L	11-3	Javier (2-2)	Woods-Richardson (0-6)	Moreno (1)	15-25	2,916	2:30
5/17 @ ROM 5/18 @ ROM	Ĺ	9-5	Rangel (3-2)	Butto (0-5)	Vodnik (1)	15-27	4,912	2:26
5/19 @ ROM	W)Zabaleta (1-0)	Montilla (1-1)	Kisena (2)	16-27	2,101	3:23
5/20 @ ROM	W	4-2	Megill (1-0)	Olague (4-4)	Moreno (2)	17-27	1,155	2:32
5/21 vs GVL	W	5-2	Hutchinson (2-1)	Aybar (1-2)	Ramos (1)	18-27	2,221	2:35
5/22 vs GVL	Ĺ	4-3	Pantoja (3-2)	Zabaleta (1-1)	-	18-28	6,603	2:36
5/23 vs GVL	Ĺ	4-1	Bello (2-3)	Butto (0-6)	Browning (2)	18-29	4,020	2:46
5/24 vs GVL	W	6-2	Taveras (3-5)	Scherff (0-4)	-	19-29	4,810	2:42
5/25 @ CHS	L	8-3	Contreras (4-2)	Hutchinson (2-2)	Myatt (1)	19-30	5,625	3:02
5/26 @ CHS	L	5-3	Blanton (1-1)	Oxford (0-2)	-	19-31	3,513	2:35
5/27 @ CHS	L	9-7	Brito (2-0)	Moreno (2-1)	-	19-32	3,170	3:08
5/28 @ CHS	W	7-4	Butto (1-6)	Mauricio (0-1)	Simon (1)	20-32	5,380	3:11
5/30 vs AUG	L	3-2	Ozoria (1-3)	Winans (0-1)	Walker (4)	20-33	3,787	2:59
5/31 vs AUG	L	8-6	Cabrera (2-0)	Holderman (3-1)	Tona (7)	20-34	4,357	3:25
6/1 vs AUG	W	3-2	James (2-4)	Rivera (2-4)	Moreno (3)	21-34	5,274	2:40
6/2 vs AUG	L	5-2	Corry (1-2)	Butto (1-7)	Van Gurp (3)	21-35	3,804	2:45
6/3 vs ROM	W	5-2	Woods-Richardson (1-6)	Rangel (4-4)	Viall (2)	22-35	1,776	2:30
6/4 vs ROM	W	3-2	Taveras (4-5)	Noguera (2-3)	Megill (2)	23-35	3,821	2:30
6/5 vs ROM			Canceled, Rain					
6/6 @ HIC	L	4-3	Gonzalez (2-0)	Moreno (2-2)	-	23-36	1,616	2:43
6/8 @ HIC-2			Canceled, Rain					
6/9 @ HIC-1			Canceled, Rain					
6/9 @ HIC-2			Canceled, Rain					
6/10 vs ASH	L		Schmidt (2-2)	Hutchinson (2-3)	Johnson (2)	23-37	1,808	2:41
6/11 vs ASH	W	8-1	Butto (2-7)	Garcia (1-6)		24-37	2,092	2:42
6/12 vs ASH	L) Bosiokovic (2-0)	Moreno (2-3)	Martinez (14)	24-38	1,427	3:07
6/13 vs. LEX	ŗ	10-5	Bowlan (6-2)	Kisena (0-2)	-	24-39	4,620	3:40
6/14 vs. LEX	L	5-1	Cox (5-3)	James (2-5)	-	24-40	3,737	2:52
6/15 vs. LEX	L	6-2	Neuweiler (3-6)	Hutchinson (2-4)	-	24-41	5,806	2:47
6/16 vs LEX	L	10-1	Heasley (6-3)	Woods-Richardson (1-7)	-	24-42	2,525	3:11
20								

Fireflies 2019 Regular Season Results

Date/OPP	W/I	Score	Winning Pitcher	Losing Pitcher	Save	Rec	Attn.	Time
6/20 @ ASH	L	26-9	Bird (5-1)	Hutchinson (2-5)	-	0-1	2,578	4:01
6/21 @ ASH	W	6-3 (10)Kisena (1-2)	Poulin (2-3)	Oxford (1)	1-1	4,001	3:33
6/22 @ ASH	L	6-5	Martinez (3-4)	Moreno (2-4)	-	1-2	3,389	3:11
6/23 @ ASH	W	11-9	Megill (2-0)	Feltner (3-6)	Oxford (2)	2-2	2,189	3:28
6/24 @ LEX 6/25 @ LEX	W L	8-6 9-2	Hutchinson (3-5) Steele (2-2)	Cillis (0-1) Taveras (4-6)	Winans (1) Eldred (1)	3-2 3-3	4,099 3,697	3:08 2:45
6/26 @ LEX	W	2-1	Hrbek (1-0)	Neuweiler (3-8)	Winans (2)	4-3	3,786	2:32
6/27 vs HIC	L	1-0	Brennan (7-2)	James (2-6)	Mendoza (3)	4-4	4,122	2:28
6/28 vs HIC	W	4-0	Megill (3-0)	Rodriguez (7-3)	-	5-4	4,159	2:26
6/29 vs HIC	L	4-0	Tiedemann (2-0)	Woods-Richardson (1-8)	-	5-5	3,739	2:41
6/30 vs HIC	L	8-3	Henriquez (3-4)	Taveras (4-7)	-	5-6	3,513	2:54
7/1 vs GVL	W	6-0 10-4	Butto (3-7)	Machamer (3-5)	-	6-6	1,662	2:31 3:36
7/2 vs GVL 7/3 vs GVL	L W	9-2	Biondic (3-0) Gordon (1-0)	James (2-7) Scherff (3-6)	Leon (1)	6-7 7-7	1,368 7,872	3:10
7/4 @ HIC	W	5-3	Hutchinson (4-5)	Jacobsen (0-2)	Oxford (2)	8-7	4,776	2:55
7/5 @ HIC	W	11-7	Taveras (5-7)	Crouse (2-1)	Winans (3)	9-7	2,705	3:20
7/6 @ HIC	L	7-6	Gonzalez (4-0)	Oxford (0-3)	-	9-8	2,067	3:10
7/6 @ HIC 7/7 @ HIC 7/9 vs AUG	L	6-5	Wolfram (3-2)	Acosta (0-1)	Anderson (6)	9-9	1,377	3:32
7/9 vs AUG	W	4-1	James (3-7)	Winn (3-6)	Winans (4)	10-9	1,618	2:42
7/10 vs AUG 7/11 vs AUG	L W	2-0 5-2	Oller (3-2) Woods-Richardson (2-8)	Megill (3-1) Santos (1-5)	Seelinger (1) Winans (5)	10-10 11-10	2,002 3,061	2:55 2:50
7/12 vs CHS	L) Lehnen (2-0)	Leon (0-1)	Marinaccio (3)	11-10	4,104	2:52
7/13 vs CHS	-	15 (10	6:05 PPD, Rain	2001 (0-1)	marmacero (b)		1,101	2.02
7/14 vs CHS-1			Butto (4-7)	Gil (4-5)	Hutchinson (2)	12-11	-	2:03
7/14 vs CHS-2		5-0 (7)	Acosta (1-1)	Vizcaino (4-5)	-	13-11	2,578	1:45
7/15 @ WV	Ļ	5-0	Chandler (8-5)	James (3-8)	- 11 (1)	13-12	1,639	2:35
7/16 @ WV	L	11-6 4-3	Morgan (1-0)	Megill (3-2)	Onyshka (1)	13-13 13-14	1,027 725	3:15 2:34
7/17 @ WV 7/18 @ GVL	L L	5-1	Arias (2-1) Bello (4-6)	Winans (0-2) Taveras (5-8)	-	13-14	5,076	2:34
7/19 @ GVL	Ĺ	9-4	Scherff (4-8)	Butto (4-8)	-	13-16	5,586	3:05
7/20 @ GVL	W	6-3	O'Neil (1-0)	Shugart (5-2)	Winans (6)	14-16	5,114	3:24
7/21 @ GVL 7/23 vs AUG	L	16-5	Vilera (1-3)	Machamer (4-6)	-	14-17	4,570	3:20
	W	2-1	Woods-Richardson (3-8)	Weisenberg (1-2)	Winans (7)	15-17	1,669	2:45
7/24 vs AUG	L	5-0	Corry (7-2)	Taveras (5-9)	- C-h (2)	15-18	2,439	2:53
7/25 vs AUG 7/26 vs HAG	L L	4-3 7-3	Toplikar (2-1) Adon (9-3)	Butto (4-9) Acosta (1-2)	Cabrera (3)	15-19 15-20	4,428 4,630	2:52 2:54
7/27 vs HAG	L	8-4	Day (3-3)	O'Neil (1-1)	_	15-20	4,858	3:09
7/28 vs HAG	Ĺ	5-3	Vann (3-2)	Gordon (1-1)	Guillen (5)	15-22	3,097	3:03
7/29 vs HAG	L	5-1	Alastre (4-10)	Hutchinson (4-6)	- ` ` ´	15-23	2,241	2:34
7/31 @ KAN	W	3-0	Kisena (2-2)	Folman (0-3)	Winans (8)	16-23	686	2:13
8/1 @ KAN 8/2 @ KAN-1	L	6-4	SUSP to 8/2, Rain Perez (1-2)	Taveras (5-10)	Conway (7)	16-24	809	2:37
8/2 @ KAN-2			Long (5-4)	Gordon (1-2)	Olson (2)	16-25	941	1:43
8/3 @ HAG	L	3 1 (/)	Long (3 1)	SUSP to 8/4, Rain	013011 (2)	10 23	711	1.15
8/4 @ HAG-1	W	3-2	Lasko (1-0)	McMahan (0-1)	-	17-25	1,985	2:23
8/4 @ HAG-2		6-4	Hrbek (2-0)	Hernandez (0-1)	Winans (9)	18-25	712	2:45
8/5 @ HAG	W	3-1	Kisena (3-2)	Alastre (4-11)	Gordon (1)	19-25	401	2:30
8/6 @ HAG 8/8 vs GVL	W	12-5) Winans (1-2) Moreno (3-4)	Troop (0-1) Machamer (4-8)	-	20-25 21-25	949 3,234	3:34 3:07
8/9 vs GVL	W	11-7	Hrbek (3-0)	Biondic (4-5)	_	22-25	3,011	3:11
8/10 vs GVL	Ĺ	2-0	Shugart (6-3)	Hutchinson (4-7)	Haworth (2)	22-26	5,184	2:14
8/11 vs GVL	W	5-4	Lasko (2-0)	Pantoja (6-3)	-	23-26	4,329	2:47
8/12 @ CHS	L		Espinal (1-2)	Winans (1-3)	-	23-27	4,207	3:17
8/13 @ CHS 8/14 @ CHS	L L	1-0 3-1	Ramos (1-0)	Taveras (5-11)	Lehnen (3)	23-28 23-29	3,213 3,760	2:30 2:33
8/14 @ CHS 8/15 vs ROM	W	3-1	Contreras (9-5) Lasko (3-0)	James (3-9) Lawson (3-6)	Leilliell (3)	23-29	3,918	2:33
8/16 vs ROM	W	6-2	Kisena (4-2)	Mejia (7-3)	_	25-29	4,179	3:06
8/17 vs ROM	L	4-0	Rangel (10-7)	Acosta (1-3)	Higginbotham (4)	25-30	6,169	2:41
8/18 vs ROM	L	3-2	Stallings (1-0)	Holderman (3-2)	Noguera (1)	25-31	2,106	3:04
8/20 @ HIC	L) Gonzalez (6-2)	Lasko (3-1)	-	25-32	1,507	4:01
8/21 @ HIC	W	6-5	Hrbek (4-0)	Linarez (1-1)	-	26-32	1,222	3:03
8/22 @ HIC 8/23 @ ROM	L W	3-2(10) 7-5) Snyder (4-3) Taveras (6-11)	Moreno (3-5) Vodnik (1-2)	- Winans (10)	26-33 27-33	1,792 2,626	3:34 3:05
8/24 @ ROM	L	4-3	Stallings (2-0)	Lasko (3-2)	Mora (3)	27-33	4,478	3:10
8/25 @ ROM	Ĺ	4-3	Shetter (4-2)	James (3-10)	Kalich (1)	27-35	1,760	3:00
8/26 vs HIC	L	4-2	Crouse (6-1)	Gordon (1-3)	Gonzalez (5)	27-36	1,814	3:12
8/27 vs HIC	W	3-2	Lasko (4-2)	Tiedemann (4-2)	Winans (11)	28-36	2,289	2:50
8/28 vs HIC	L	7-0	Winn (4-4)	Acosta (1-4)	-	28-37	2,333	3:10
8/29 vs HIC 8/30 @ AUG	L	5-1 7-3	Henriquez (6-6)	Lasko (4-3)	-	28-38 28-39	6,533 4,856	2:40 3:19
8/31 @ AUG	L	5-4	Schimpf (2-1) Teng (3-0)	James (3-11) Butto (4-10)	Santa Cruz (2)	28-40	4,030	2:53
9/1 @ AUG	Ĺ	3-2	Seelinger (1-4)	Simon (0-1)	Tucker (1)	28-41	4,960	3:10
9/2 @ AUG	L	6-5	Schimpf (3-1)	Lasko (4-4)	Cabrera (8)	28-42	3,163	2:51
								_

2019 Fireflies Statistics

Columbia Fireflies Hitting - 2019 - Regular Season - All Players

#	Player	Team	В	AVG	G	AB	PA	R	н	ТВ	2B	3B	HR	RBI	вв	IBB	so	SB	cs	ОВР	SLG	OPS	SAC	SF	нвр	GIDP
1	Hrbek, D	COL	L.	.500	1	2	2	0	1	1	0	0	0	0	0	0	0	0	0	.500	.500	1.000	0	0	0	0
2	Lagrange, W	COL	R	.282	71	252	273	28	71	107	18	3	4	31	16	0	47	0	1	.324	.425	.748	1	3	1	7
3	Moreno, H	COL	S	.276	32	116	135	21	32	51	4	0	5	14	13	0	26	7	4	.344	.440	.783	4	2	0	0
4	Mauricio, R	COL	S	.268	116	470	504	62	126	168	20	5	4	37	23	2	99	6	10	.307	.357	.665	3	3	5	3
5	Vientos, M	COL	R	.255	111	416	454	48	106	171	27	1	12	62	22	0	110	- 1	4	.300	.411	.711	0	8	8	14
6	Chambers, C	COL	L	.246	106	382	428	42	94	128	15	2	5	41	26	0	95	0	1	.311	.335	.646	0	7	13	7
7	Medina, J	COL	R	.244	59	197	225	24	48	72	9	0	5	21	23	1	41	8	5	.324	.365	.690	0	3	2	2
8	Conti, N	COL	R	.241	15	54	64	7	13	21	3	1	1	5	8	0	16	2	1	.344	.389	.733	0	1	1	1
9	Molina, G	COL	R	.231	93	290	326	44	67	102	19	2	4	24	28	0	106	6	5	.312	.352	.663	2	0	6	3
10	Senger, H	COL	R	.230	90	304	353	27	70	105	21	1	4	36	25	1	64	0	0	.324	.345	.669	1	4	19	7
11	Rheams, Z	COL	L	.217	18	60	65	3	13	19	3	0	1	6	4	0	26	0	0	.277	.317	.594	0	0	1	1
12	Newton, S	COL	S	.209	109	382	423	35	80	126	15	2	9	32	37	1	139	1	4	.283	.330	.613	2	0	2	8
13	Avant, C	COL	R	.205	78	264	294	23	54	76	11	1	3	26	18	0	43	5	4	.268	.288	.556	7	0	5	5
	Sanchez, C	COL	R	.200	11	35	38	1	7	10	1	1	0	1	2	0	10	1	0	.263	.286	.549	0	0	1	0
15	Sharp, B	COL	L	.200	119	410	457	48	82	137	12	5	11	38	41	2	168	8	2	.272	.334	.606	4	2	0	5
	Uriarte, J	COL	R	.200	50	175	185	18	35	52	8	0	3	16	5	0	50	0	0	.238	.297	.535	0	1	4	4
	Granadillo, G	COL	R	.198	36	106	114	8	21	29	4	2	0	8	2	0	20	0	0	.214	.274	.488	2	3	1	3
18	Dirocie, A	COL	R	.182	23	66	81	12	12	20	2	0	2	10	12	0	30	0	2	.313	.303	.616	1	1	1	1
19	Rasquin, W	COL	R	.165	72	237	263	24	39	58	4	3	3	15	15	0	56	8	2	.233	.245	.477	5	0	6	6
20	Marquez, B	COL	R	.161	20	62	67	4	10	11	1	0	0	1	4	0	19	2	0	.224	.177	.401	0	0	1	1
	Lane, T	COL	R	.148	19	54	62	8	8	10	2	0	0	1	7	0	15	0	0	.258	.185	.443	0	0	1	3
22	Romero, Y	COL	R	.133	10	30	33	2	4	4	0	0	0	2	3	0	7	0	0	.212	.133	.345	0	0	0	2
23	Capra, P	COL	S	.098	14	41	50	5	4	4	0	0	0	3	8	0	18	0	0	.240	.098	.338	0	1	0	1
	Adon, R	COL	R	.000	2	8	8	0	0	0	0	0	0	0	0	0	6	0	0	.000	.000	.000	0	0	0	0
25	Hutchinson, B	COL	R	.000	1	0	0	0	0	0	0	0	0	0	0	0	0	0	0	.000	.000	.000	0	0	0	0
26	Lasko, J	COL	R	.000	1	0	0	0	0	0	0	0	0	0	0	0	0	0	0	.000	.000	.000	0	0	0	0
	Oxford, W	COL	R	.000	- 1	0	0	0	0	0	0	0	0	0	0	0	0	0	0	.000	.000	.000	0	0	0	0
	Tripp, C	COL	R	.000	- 1	0	0	0	0	0	0	0	0	0	0	0	0	0	0	.000	.000	.000	0	0	0	0
29	Winans, A	COL	R	.000	2	0	0	0	0	0	0	0	0	0	0	0	0	0	0	.000	.000	.000	0	0	0	0
	Fireflies	COL		.226	136	4413	4904	494	997	1482	199	29	76	430	342	7	1211	55	45	.291	.336	.627	32	39	78	84
	Opponents	OPP		.254	136	4456	5045	646	1131	1736	253	44	88	576	422	13	1159	101	54	.327	.390	.716	39	44	83	87

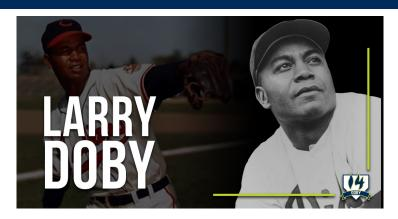
Columbia Fireflies Pitching - 2019 - Regular Season - All Players

# Plaver	Tean	т,	w	L ERA	G	GS (ng s	:HO	GF I	HLD S	sv s	.vo	IP	н	R	FR	HR	HR	BB I	RR	so	WPI	RK '	WHIP	ΔVG	GO/AO	GDP	TRF	AB
1 Biddy, J	COL			0.00	1	0	0	0	0.	0	0	0	1.1	0	0	0	0	0	0	0	0	0	0	0.00		0.00	0	4	4
2 MacDonald, N	COL	R	0	0.00	1	0	0	0	0	0	0	0	2.0	- 1	0	0	0	0	1	0	3	0	0	1.00	.143	0.00	0	8	7
3 Mitchell, A	COL	L	2	0 0.92	15	0	0	0	6	2	2	2	19.2	16	6	2	0	1	6	1	32	4	0	1.12	.219	1.00	2	81	73
4 Wollersheim, C	COL	L	0	0 1.50	3	0	0	0	2	0	0	0	6.0	7	3	1	0	0	4	0	6	0	0	1.83	.292	0.57	0	28	24
5 Zabaleta, E	COL	R	1	1 1.69	17	0	0	0	15	0	3	4	21.1	18	7	4	3	0	2	0	22	1	0	0.94	.220	0.72	0	85	82
6 Szapucki, T	COL	L	0	0 2.08	11	8	0	0	0	0	0	0	21.2	14	7	5	1	1	10	0	26	1	0	1.11	.182	0.61	3	88	77
7 Moreno, J	COL	R	3	5 2.28	37	0	0	0	18	3	3	5	43.1	36	22	11	1	6	25	0	52	5	1	1.41	.231	0.69	2	195	156
8 Lasko, J	COL	R	4	4 2.57	11	1	0	0	4	0	0	3	21.0	17	8	6	1	0	6	0	19	1	0	1.10	.233	1.35	3	82	73
9 Megill, T	COL	R	3	2 2.61	14	3	0	0	4	2	2	3	31.0	23	11	9	1	1	15	0	41	3	0	1.23	.207	0.69	1	129	111
10 Winans, A	COL	R	1	3 2.74	30	0	0	0	23	0	11	13	42.2	30	16	13	2	7	16	2	40	6	0	1.08	.207	1.31	8	174	145
11 Gordon, C	COL	R	1	3 2.76	18	0	0	0	6	3	1	2	29.1	19	11	9	2	0	15	2	36	6	1	1.16	.183	0.65	2	121	104
12 Ramos, D	COL	R	0	0 2.81	18	0	0	0	6	2	1	- 1	25.2	20	11	8	2	0	8	1	30	2	1	1.09	.222	1.32	3	102	90
13 Hrbek, D	COL	R	4	0 3.12	20	0	0	0	4	2	0	- 1	40.1	38	14	14	4	6	11	0	50	4	0	1.21	.247	0.53	1	174	154
14 Campusano, B	COL	R	0	0 3.18	5	0	0	0	1	1	0	0	5.2	3	3	2	1	0	1	0	10	1	0	0.71	.143	3.00	0	22	21
15 Kisena, A	COL	R	4	2 3.50	24	4	0	0	8	0	2	2	69.1	64	28	27	2	5	29	1	70	7	2	1.34	.247	0.79	4	295	259
16 Butto, J	COL	R	4 1	0 3.62	27	25	0	0	0	0	0	0	112.0	100	53	45	8	5	31	0	109	4	2	1.17	.234	0.91	4	467	428
17 Hutchinson, B	COL	R	4	7 3.73	31	7	0	0	9	4	2	2	91.2	91	51	38	5	5	29	1	71	4	3	1.31	.263	1.34	9	390	346
18 Acosta, D	COL	R	1 -	4 3.78	11	11	0	0	0	0	0	0	52.1	50	31	22	4	4	26	0	49	6	2	1.45	.244	1.12	1	235	205
19 Nunez, D	COL	R	3	1 4.03	4	3	0	0	0	0	0	0	22.1	14	10	10	2	2	3	0	33	4	0	0.76	.175	1.06	0	85	80
20 O'Neil, C	COL	R	1	1 4.05	5	0	0	0	2	0	0	0	6.2	6	4	3	0	1	2	0	5	2	0	1.20	.240	0.78	0	30	25
21 Simon, J			0	1 4.06	21	0	0	0	5	1	1	2	37.2	35	20	17	1	7	17	0	46	4	0	1.38	.248	1.48	7	167	141
22 Holderman, C	COL	R	3	2 4.09	13	12	0	0	0	0	0	0	55.0	50	28	25	3	6	25	1	41	7	1	1.36	.244	1.07	3	238	205
23 Woods Richardson, S				8 4.25	20	20	0	0	0	0	0	0	78.1	78	44	37	5	1	17	0	97	5	1	1.21		1.64	6	325	305
24 Sharp, B	COL			0 4.50	2	0	0	0	2	0	0	0	2.0	3	1	1	0	1	2	0	2	1	0	2.50		0.33	0	12	9
25 Oxford, W	COL			3 4.73	25	0	0	0	5	3	2	4	32.1	39	25	17	6	3	8	0	32	3	0	1.45		1.54	3	148	134
26 James, C			3 1		24	21	0	0	1	0	0	0	113.2	132	78	64	-	11	46	0	76	12	0	1.57		1.44	15	512	445
27 Taveras, W	COL		6 1		29	16	0	0	2	2	0	1	119.0	136	72		19	2	24	1	99	8	1	1.34		0.80	5	509	472
28 Vilera, J				3 9.00	6	5	0	0	0	0	0	0	24.0	31	26	24	4	3	15	0	17	4	0	1.92		0.96	1	117	97
29 Leon, N	COL		0		8	0	0	0	5	0	1	1	12.1	18	14	13	1	1	6	2	14	2	0	1.95		0.67	2	59	49
30 Viall, C	COL		0		19	0	0	0	6	0	2	2	21.2	28	24	23	2	2	14	1	24	7	0	1.94		0.95	0	109	92
31 Tripp, C	COL			0 14.63	7	0	0	0	1	0	0	0	8.0	12	14	13	1	2	7	0	6	3	0	2.38		1.25	2	45	35
32 Bryant, G	COL			0 21.60	1	0	0	0	1	0	0	0	1.2	2	4	4	1	0	1	0	1	2	0	1.80		4.00	0	9	8
Fireflies	COL			4 4.11			0		136	25			1171.0								1159			1.33		1.03		5045	
Opponents	OPP	8	34 5	2 3.08	136	136	2	13	134	25	42	54	1186.1	997	494	406	76	78	342	7 :	1211	95	10	1.13	.226	1.08	84	4904	4413

Team History



Fireflies Retired Numbers







Columbia Fireflies in MLB

Only players making their Major League debut AFTER playing for Columbia are inluded. Players are listed in order of their MLB debut.



LHP P.J. Conlon (May 7, 2018)



RHP Tyler Bashlor (June 25, 2018)



RHP Merandy Gonzalez (April 19, 2018)



OF Kevin Kaczmarski (June 24, 2018)



RHP Zac Grotz (August 2, 2019)

Columbia Fireflies in MLB



LHP *Anthony Kay* (September 7, 2019)



SS Andrés Giménez (July 24, 2020)



LHP Blake Taylor (July 24, 2020)



LHP *David Peterson* (July 28, 2020)



C Ali Sanchez (August 10, 2020)



RHP Nabill Crismatt (August 17, 2020)

Columbia Year-By-Year Results

Year	Team	Record	Pct.	Place	League
2020	Columbia Fireflies	Did	Not P	lay, Pa	ndemic
2019	Columbia Fireflies	52-84	.382	Í4th	South Atlantic
2018	Columbia Fireflies	64-70	.478	9th	South Atlantic
2017	Columbia Fireflies	68-70	.493	9th	South Atlantic
2016	Columbia Fireflies	67-73	.479	10th	South Atlantic
2004	Capital City Bombers	89-47	.654	1st	South Atlantic
2003	Capital City Bombers	73-65	.529	7th	South Atlantic
2002	Capital City Bombers	75-64	.540	6th	South Atlantic
2001	Capital City Bombers	62-73	.459	11th	South Atlantic
2000	Capital City Bombers	56-81	.409	12th	South Atlantic
1999	Capital City Bombers	83-58	.589	2nd	South Atlantic
1998	Capital City Bombers	90-51	.638	1st	South Atlantic
1997	Capital City Bombers	77-63	.550	3rd	South Atlantic
1996	Capital City Bombers	82-57	.590	2nd	South Atlantic
1995	Capital City Bombers	72-68	.514	8th	South Atlantic
1994	Capital City Bombers	59-76	.437	12th	South Atlantic
1993	Capital City Bombers	64-77	.434	10th	South Atlantic
1992	Columbia Mets	79-59	.572	1st	South Atlantic
1991	Columbia Mets	86-54	.614	2nd	South Atlantic
1990	Columbia Mets	83-60	.580	1st	South Atlantic
1989	Columbia Mets	73-67	.521	4th	South Atlantic
1988	Columbia Mets	74-63	.540	5th	South Atlantic
1987	Columbia Mets	64-75	.457	10th	South Atlantic
1986	Columbia Mets	90-42	.682	1st	South Atlantic
1985	Columbia Mets	79-57	.581	2nd	South Atlantic
1984	Columbia Mets	82-57	.590	1st	South Atlantic
1983	Columbia Mets	88-54	.620	1st	South Atlantic
1961	Columbia Reds	70-65	.519	4th	South Atlantic
1960	Columbia Reds	83-56	.597	1st	South Atlantic
1957	Columbia Gems	59-95	.383	7th	South Atlantic
1956	Columbia Gems	64-76	.457	5th	South Atlantic
1955	Columbia Reds	89-51	.636	1st	South Atlantic
1954	Columbia Reds	77-62	.558	4th	South Atlantic
1953	Columbia Reds	92-48	.657	2nd	South Atlantic
1952	Columbia Reds	100-54	.649	1st	South Atlantic
1951	Columbia Reds	46-92	.333	8th	South Atlantic
1950	Columbia Reds	83-70	.488	3rd	South Atlantic
1949	Columbia Reds	59-93	.388	8th	South Atlantic
1948	Columbia Reds	79-72	.523	4th	South Atlantic
1947	Columbia Reds	59-94	.386	8th	South Atlantic
1946	Columbia Reds	79-61	.564	2nd	South Atlantic

Year	Team	Record	Pct.	Place	League
1942	Columbia Reds	66-68	.493	4th	South Atlantic
1941	Columbia Reds	89-51	.636	2nd	South Atlantic
1940	Columbia Reds	74-77	.490	6th	South Atlantic
1939	Columbia Reds	58-81	.417	7th	South Atlantic
1938	Columbia Reds	74-66	.529	3rd	South Atlantic
1937	Columbia Senators	52-84	.382	6th	South Atlantic
1936	Columbia Senators	55-95	.367	6th	South Atlantic
1934	Columbia Sandlappers	321-19			ed to Asheville)
1930	Columbia Comers	39-101	.279	6th	South Atlantic
1929	Columbia Comers	68-79	.463	7th	South Atlantic
1928	Columbia Comers	67-78	.462	6th	South Atlantic
1927	Columbia Comers	65-81	.445	7th	South Atlantic
1926	Columbia Comers	40-106	.274	8th	South Atlantic
1925	Columbia Comers	47-82	.364	7th	South Atlantic
1923	Columbia Comers	44-96			ed to Gastonia)
1922	Columbia Comers	72-59	.550	3rd	South Atlantic
1921	Columbia Comers	95-53	.642	1st	South Atlantic
1920	Columbia Comers	76-44	.633	1st	South Atlantic
1919	Columbia Comers	55-39	.585	1st	South Atlantic
1917	Columbia Comers	40-28	.588	2nd	South Atlantic
1916	Columbia Comers	72-50	.590	1st	South Atlantic
1915	Columbia Comers	44-42	.512	4th	South Atlantic
1914	Columbia Comers	60-66	.476	4th	South Atlantic
1912	Columbia Comers	41-75	.353	6th	South Atlantic
1911	Columbia Commies	87-49	.640	1st	South Atlantic
1910	Columbia Gamecocks		.390	6th	South Atlantic
1909	Columbia Gamecocks		.345	8th	South Atlantic
1908	Columbia Gamecocks		.442	4th	South Atlantic
1907	Columbia Gamecocks		.293	6th	South Atlantic
1906	Columbia Gamecocks		.468	4th	South Atlantic
1905	Columbia Gamecocks		.409	6th	South Atlantic
1904	Columbia Skyscapers	4/-62	.431	5th	South Atlantic

Columbia Affiliation History


Year	Team	League	Affiliate
1934	Columbia Sandlapper	s Piedmont	Boston Red Sox
1936-37	Columbia Senators	South Atlantic	Boston Bees (Braves)
1938-42, '46-55	Columbia Reds	South Atlantic	Cincinnati Reds
1956-1957	Columbia Gems	South Atlantic	Kansas City Athletics
1960-1961	Columbia Reds	South Atlantic	Cincinnati Reds
1983-1992	Columbia Mets	South Atlantic	New York Mets
1993-2004	Capital City Bombers	South Atlantic	New York Mets
2016-2020	Columbia Fireflies	South Atlantic	New York Mets
2021-Present	Columbia Fireflies	Low-A East	Kansas City Royals

Fireflies All-Time Roster (A-M)

Diason Acosta	2019	Anthony Dimo	2017
Ranfy Adon	2019	Anthony Dirocie	2019
Keatón Aldridge	2017	Jimmy Ďuff	2016
Giovanny Alfonso	2018	Gabriel Feliz	2016
Gaby Almonte	2016	Edgardo Fermin	2018
Marty Anderson	2017	Aaron Ford	2017, 18
Adam Atkins	2017	J.J. Franco	2017
Chandler Avant	2019	Reed Gamache	2017
Tyler Badamo	2016	Eudor Garcia	2016
Will Barring	2016	Jose Garcia	2016
Tyler Bashlor	2016	Andres Gimenez	2017
Wuilmer Becerra	2018	Raphael Gladu	2018
Bryce Beeler	2016	Harol Gonzalez	2017
Arnoldo Berrios	2017	Merandy Gonzalez	2017
Jared Biddy	2019	Cole Gordon	2019
Matt Blackham	2017	Guillermo Granadillo	2019
Nico Blank	2016	Cameron Griffin	2017
Justin Brantley	2017	Zac Grotz	2018
Jose Brizuela	2018	Witt Haggard	2016
Quinn Brodey	2017, 18	Taylor Henry	2017, 18
Brandon Brosher	2016, 17	Carlos Hernandez	2018
Garrison Bryant	2019	Colin Holderman	2017, 19
Dale Burdick	2016	Danny Hrbek	2019
Jose Butto	2019	Joel Huertas	2017
Yeizo Campos	2018	Jordan Humphreys	2017
Briam Campusano	2018, 19	Bryce Hutchinson	2019
Kevin Canelon	2016	Chase Ingram	2016, 17
Phil Capra	2019	Jay Jabs	2017, 18
Luis Carpio	2017	Christian James	2019
Joe Cavallaro	2018	Raul Jacobson	2016
Ricardo Cespedes	2017	Trent Johnson	2018
Cannon Chadwick	2018	Kevin Kaczmarski	2016
Chase Chambers	2019	Anthony Kay	2018
Andrew Church	2016	Alec Kisena	2019
Trey Cobb	2018	Max Kuhns	2017
Gene Cone	2017	Wagner Lagrange	2019
P.J. Conlon	2016	Taylor Lane	2019
Nick Conti	2019	Justin Lasko	2019
Gary Cornish	2017	Nelson Leon	2019
Nabil Crismatt	2016	Desmond Lindsay	2017
Seth Davis	2016	Gabriel Llanes	2017
Luis De Los Santos	2016	Vicente Lupo	2016
Nicolas Debora	2018	Nick MacDonald	2019
Tony Dibrell	2018	Johnny Magliozzi	2016
Jeff Diehl	2016, 18	Scott Manea	2018

Fireflies All-Time Roster (M-Z)

Bradley Marquez	2019	Brian Sharp	2019
Ronnie Mauricio	2019	Joe Shaw	2016
Patrick Mazeika	2016	Vinny Siena	2016, 17
Austin McGeorge	2017	Luis Śilva	2016
Thomas McIlraith	2016, 17	Jake Simon	2017, 18, 19
Jose C. Medina	2017	Ían Strom	2017
Jose M. Medina	2017, 19	Thomas Szapucki	2017, 19
Tylor Megill	2019	Willy Tavares	2019
Jose Mena	2018, 19	Blake Taylor	2017
David Miranda	2018	Tim Tebow	2017
Craig Missigman	2016	Rigoberto Terrazas	2018
Andrew Mitchell	2019	Tucker Tharp	2016
Gerson Molina	2019	David Thompson	2016
Christian Montgomery	2016	Blake Tiberi	2017, 18
Tyler Moore	2016	Christian Tripp	2019
Hansel Moreno	2018, 19	Joe Tuschak	2016
Jose Moreno	2019	Adonis Uceta	2017
Shervyen Newton	2019	Juan Uriarte	2019
Dedniel Nunez	2019	Jeremy Vasquez	2018
Conner O'Neil	2018, 19	Chris Viall	2018, 19
Luis Ortega	2016	Mark Vientos	2019
Billy Oxford	2019	Jaison Vilero	2019
Michael Paez	2017	Stephen Villines	2018
Alex Palsha	2016	Zak Whalin	2019
Oliver Pascual	2017, 18	Ivan Wilson	2016
Dionis Paulino	2018	Matt Winaker	2018
Joshua Payne	2018	Allan Winans	2019
David Peterson	2018	Dash Winningham	2016, 17
Matt Pobereyko	2017	Connor Wollersheim	2019
Darwin Ramos	2017, 18, 19	Colby Woodmansee	2017
Milton Ramos	2016, 17	Simeon Woods-Richa	rdson 2019
Natanael Ramos	2016, 17	Enmanuel Zabala	2016, 19
Walter Rasquin	2018, 19	Joe Zanghi	2017
Luc Rennie	2018, 19	Jacob Zanon	2017
Marcel Renteria	2018		
Zach Rheams	2018, 19		
Dan Rizzie	2017, 18		
J.C. Rodriguez	2016		
Joel Romero	2019		
Ryder Ryan	2017		
Ali Sanchez	2017, 18		
Carlos Sanchez Ronald Sanchez	2018, 19 2018		
	2018		
Ryan Selmer	2018		
Hayden Senger	2019		



Low-A East League Information

South Atlantice League Divisional Structure

North

Delmarva Shorebirds Fredericksburg Nationals Lynchburg Hillcats Salem Red Sox

South

Augusta GreenJackets Charleston RiverDogs Columbia Fireflies Myrtle Beach Pelicans

East

Carolina Mudcats Down East Wood Ducks Fayetteville Woodpeckers Kannapolis Cannon Ballers

2019 South Atlantic League Playoffs

Semifinals:

Hickory (2) Delmarva (0) Game 1: Hickory 4 Delmarva 3 Game 2: Hickory 1 Delmarva 0

Lexington (2) Augusta (0) Game 1: Lexington 2 Augusta 1 Game 2: Lexington 4 Augusta 2

Championship: Lexington (3) Hickory (1) Game 1: Lexington 6 Hickory 4 Game 2: Lexington 7 Hickory 0 Game 3: Hickory 5 Lexington 1 Game 4: Lexington 3 Hickory 1

2019 SAL Regular Season Standings

			South	Atlantic Le	ague Standi	ings - 2019 - Firs	t Half				
SAL Northern	w	L	PCT	GB	L10	STRK	HOME	ROAD	RS	RA	DIFF
*-Delmarva	48	21	.696		3-7	L1	25-11	23-10	315	239	76
Greensboro	44	25	.638	4.0	5-5	W3	21-13	23-12	367	253	114
Hickory	41	25	.621	5.5	6-4	W1	19-12	22-13	315	260	55
West Virginia	37	33	.529	11.5	8-2	W7	21-14	16-19	292	320	-28
Hagerstown	30	40	.429	18.5	4-6	L5	18-18	12-22	290	292	-2
Lakewood	29	41	.414	19.5	7-3	W5	17-16	12-25	237	307	-70
Kannapolis	28	40	.412	19.5	2-8	L3	13-23	15-17	262	295	-33
SAL Southern	W	L	PCT	GB	L10	STRK	HOME	ROAD	RS	RA	DIFF
*-Lexington	37	32	.536		7-3	W4	14-20	23-12	307	287	20
Augusta	36	32	.529	0.5	7-3	W1	15-16	21-16	292	281	11
Charleston	37	33	.529	0.5	4-6	W1	19-17	18-16	311	294	17
Greenville	32	38	.457	5.5	6-4	L1	13-20	19-18	292	332	-40
Rome	30	39	.435	7.0	4-6	L1	17-18	13-21	287	278	9
Asheville	29	41	.414	8.5	4-6	L4	15-20	14-21	326	360	-34
Columbia	24	42	.364	11.5	3-7	L5	14-23	10-19	222	317	-95
* - Clinched Division (1st Half)											
			South At	tlantic Lea	gue Standin	gs - 2019 - Secor	nd Half				
SAL Northern	w	L	PCT	GB	L10	STRK	HOME	ROAD	RS	RA	DIFF
*-Delmarva	42	27	.609		5-5	W1	21-13	21-14	295	236	59
#-Hickory	42	27	.609		6-4	W1	22-13	20-14	337	241	96
Kannapolis	36	34	.514	6.5	7-3	L1	20-15	16-19	298	312	-14
Greensboro	35	34	.507	7.0	5-5	L2	17-18	18-16	333	315	18
Hagerstown	35	35	.500	7.5	5-5	L1	15-18	20-17	279	280	-1
West Virginia	32	37	.464	10.0	5-5	W2	17-18	15-19	297	335	-38
Lakewood	29	39	.426	12.5	3-7	W1	17-18	12-21	252	287	-35
SAL Southern	W	L	PCT	GB	L10	STRK	HOME	ROAD	RS	RA	DIFF
#-Augusta	41	29	.586	-	8-2	W6	25-13	16-16	308	246	62
Asheville	39	31	.557	2.0	5-5	W2	22-13	17-18	346	331	15
Charleston	36	33	.522	4.5	6-4	W4	19-14	17-19	295	308	-13
Rome	35	35	.500	6.0	5-5	L2	18-17	17-18	330	297	33
*-Lexington	31	38	.449	9.5	6-4	L1	16-19	15-19	270	330	-60
Columbia	28	42	.400	13.0	1-9	L6	14-18	14-24	272	329	-57
Greenville	24	44	.353	16.0	3-7	L5	14-21	10-23	259	324	-65
# - Clinched Division * - Clinched Division (1st Half)											
			South Atla	ntic Leagu	e Standings	s - 2019 - Regular	r Season				
SAL Northern	w	L	PCT	GB	L10	STRK	HOME	ROAD	RS	RA	DIFF
*-Delmarva	90	48	.652	-	5-5	W1	46-24	44-24	610	475	135
#-Hickory	83	52	.615	5.5	6-4	W1	41-25	42-27	652	501	151
Greensboro	79	59	.572	11.0	5-5	L2	38-31	41-28	700	568	132
West Virginia	69	70	.496	21.5	5-5	W2	38-32	31-38	589	655	-66
Hagerstown	65	75	.464	26.0	5-5	L1	33-36	32-39	569	572	-3
Kannapolis	64	74	.464	26.0	7-3	L1	33-38	31-36	560	607	-47
Lakewood	58	80	.420	32.0	3-7	W1	34-34	24-46	489	594	-105
SAL Southern	W	L	PCT	GB	L10	STRK	HOME	ROAD	RS	RA	DIFF
#-Augusta	77	61	.558		8-2	W6	40-29	37-32	600	527	73
Charleston	73	66	.525	4.5	6-4	W4	38-31	35-35	606	602	4

.493

.486

.468

.406

82

9.0 6-4

10.0

12.5

21.0

24.0 1-9

5-5 5-5

3-7

W2

L2

L5

30-39

37-33

35-35

27-41

28-41

38-31

31-39

30-39

29-41

24-43

577 617

672 691

617

551 656

494 646

575

*-Lexington

Asheville

Greenville

Columbia

Rome

-40

-19

42

-105

-152

^{# -} Clinched Division

^{* -} Clinched Division (1st Half)

2019 SAL Attendance and Awards

		Year to	Date Atten	dance			Home Attendan	ce			Awa	ay Attendan	ce
Team	Season	Total	Openings	Average	Total	Openings	Openings Lost	Average	High	Date	Total	Openings	Average
Asheville Tourists	2019	396,839	136	2,918	187,718	68	2	2,761	4,271	7/3/19	209,121	68	3,075
Augusta GreenJackets	2019	481,221	134	3,591	266,569	68	2	3,920	5,886	7/4/19	214,652	66	3,252
Charleston RiverDogs	2019	530,197	136	3,899	301,320	69	1	4,367	8,046	4/11/19	228,877	67	3,416
Columbia Fireflies	2019	444,669	132	3,369	245,522	66	4	3,720	7,872	7/3/19	199,147	66	3,017
Delmarva Shorebirds	2019	439,516	132	3,330	218,704	67	3	3,264	7,576	7/4/19	220,812	65	3,397
Greensboro Grasshoppers	2019	505,145	133	3,798	306,136	65	5	4,710	8,717	7/4/19	199,009	68	2,927
Greenville Drive	2019	561,463	136	4,128	329,733	68	2	4,849	7,551	4/4/19	231,730	68	3,408
Hagerstown Suns	2019	273,394	134	2,040	59,682	65	5	918	3,155	7/9/19	213,712	69	3,097
Hickory Crawdads	2019	349,825	131	2,670	137,546	66	3	2,084	4,949	4/17/19	212,279	65	3,266
Kannapolis Intimidators	2019	288,053	134	2,150	75,931	67	3	1,133	5,025	8/29/19	212,122	67	3,166
Lakewood BlueClaws	2019	501,296	134	3,741	308,318	66	4	4,671	10,754	8/29/19	192,978	68	2,838
Lexington Legends	2019	453,636	134	3,385	270,221	66	4	4,094	8,173	7/4/19	183,415	68	2,697
Rome Braves	2019	363,773	136	2,675	152,874	69	1	2,216	5,105	7/4/19	210,899	67	3,148
West Virginia Power	2019	368,409	134	2,749	118,444	68	2	1,742	6,027	5/13/19	249,965	66	3,787
Total	Total	5,957,436	938	3,176	2,978,718	938	41	3,176	10,754	8/29/19	2,978,718	938	3,176

All-Star Game at Charleston, WV (Appalachian Power Park: 6,237 Playoff Attendance (Eight Games): 29,634

2019 SAL Awards and Postseason All-Stars

Most Valuable Player: Terrin Vavra--Asheville Tourists Most Outstanding Pitcher: Seth Corry--Augusta GreenJackets Most Outstanding Major League Prospect: Grayson Rodriguez--Delmarva Shorebirds

Pos.	Player	Club	MLB Parent Club
С	Willie MacIver	Asheville	Colorado
1B	Mason Martin	Greensboro	Pittsburgh
2B	Greg Cullen	Rome	Atlanta
SS	Terrin Vavra	Asheville	Colorado
3B	Bobby Honeyman	West Virginia	Seattle
UT INF	Adam Hall	Delmarva	Baltimore
OF	Canaan Smith	Charleston	NYY
OF	Ian Dawkins	Kannapolis	CHW
OF	Justin Deam	Rome	Atlanta
UT OF	Alex Destino	Kannapolis	CHW
DH	Triston Casas	Greenville	Boston
RHP	Grayson Rodriguez	Delmarva	Baltimore
LHP	Seth Corry	Augusta	San Francisco
RP	Jesus Tona	Augusta	San Francisco
Manager	Kyle Moore	Delmarva	Baltimore
Coach	Justin Ramsey	Delmarva	Baltimore

The South Atlantic League Postseason All-Star Team is voted on annually by the 14 South Atlantic League Team's Field Managers, General Managers, Sports Writers and Broadcasters, with a total of 56 votes tallied each season.

2019 SAL Batting Leaders

South Atlantic Hitting Leaders - 2019 - Regular Season - Qualified Players

		AVG			н	iR			RB	ı			0	ВР	
#	Player	Team	AVG	#	Player	Team	HR	#	Player	Team	RBI	#	Player	Team	ОВР
1	Bae, J	GBO	.323	1	Gonzalez, P	HIC	23	1	Montes, C	ASH	89	1	Vavra, T	ASH	.409
2	Vavra, T	ASH	.318	1	Martin, M	GBO	23	2	Tostado, F	AUG	85	2	Smith, C	CSC	.405
3	Smith, C	CSC	.307	3	Casas, T	GVL	19	3	Martin, M	GBO	83	3	Bae, J	GBO	.403
4	Dawkins, I	KAN	.298	3	Davis, J	GBO	19	4	Macias, F	GBO	79	4	Datres, K	ASH	.397
5	Hall, A	DEL	.298	5	Tostado, F	AUG	18	5	Casas, T	GVL	78	5	Cullen, G	ROM	.393
6	Destino, A	KAN	.298	6	Curran, S	DEL	17	6	Smith, C	CSC	74	6	Stowers, J	CSC	.386
7	Rincones, D	AUG	.295		Destino, A	KAN	17	7	Cole, E	LEX	71	7	Granberg, D	GVL	.386
8	Munguia, I	AUG	.286	8	7 tie	d	15	8	Gonzalez, P	HIC	67	8	Dean, J	ROM	.386
9	Datres, K	ASH	.286					8	Rhinesmith, J	HAG	67	9	Hall, A	DEL	.385
9	Granberg, D	GVL	.286					10	2 tied		64	10	Destino, A	KAN	.376
	:	SLG			o	PS			н				:	2B	
#	Player	Team	SLG	#	Player	Team	OPS	#	Player	Team	н	#	Player	Team	2B
1	Datres, K	ASH	.540	1	Datres, K	ASH	.937	1	Dawkins, I	KAN	159	1	Dawkins, I	KAN	38
2	Vavra, T	ASH	.489	2	Vavra, T	ASH	.899	2	Hall, A	DEL	138	2	Sosa, L	KAN	35
3	Destino, A	KAN	.476	3	Smith, C	CSC	.871	2	Smith, C	CSC	138	3	Lockridge, B	CSC	33
4	Casas, T	GVL	.472	4	Destino, A	KAN	.852	4	Macias, F	GBO	132	3	Rhinesmith, J	HAG	33
5	Gonzalez, P	HIC	.471	5	Bae, J	GBO	.833	5	Honeyman, R	WV	129	5	Eaton, N	LEX	32
6	Smith, C	CSC	.465	6	Casas, T	GVL	.820	5	Montes, C	ASH	129	5	Smith, C	CSC	32
7	Granberg, D	GVL	.434	7	Granberg, D	GVL	.820	5	Rhinesmith, J	HAG	129	5	Vavra, T	ASH	32
8	Dean, J	ROM	.431	8	Dean, J	ROM	.817	8	Tostado, F	AUG	128	8	Montano, D	ASH	30
9	Aparicio, M	HIC	.431	9	Cullen, G	ROM	.794	9	Cullen, G	ROM	127	9	Montes, C	ASH	29
10	Bae, J	GBO	.430	10	Gonzalez, P	HIC	.787	10	2 tied		126	10	Cresto, J	ASH	28
		3B			Е	ВВ			ХВН	4			1	гв	
#			3B	#			BB	#			хвн	#			тв
	Player	3B Team ROM	3B 9	#	Player Smith, C	BB Team CSC	BB 74		Player	Team CSC	XBH 50	#	Player Dawkins, I	Team KAN	TB 211
1	Player Dean, J	Team			Player Smith, C	Team		1.1	Player Lockridge, B	Team			Player	Team	
1	Player	Team ROM	9	1	Player	Team CSC	74	1 1	Player	Team CSC	50	1	Player Dawkins, I	Team KAN	211
1 2 3	Player Dean, J Aparicio, M	Team ROM HIC	9	1	Player Smith, C Cullen, G	Team CSC ROM	74 71	1 I 2 (3 I	Player Lockridge, B Casas, T	Team CSC GVL	50 49	1	Player Dawkins, I Tostado, F	Team KAN AUG	211 211
1 2 3 4	Player Dean, J Aparicio, M Fernandez, J	Team ROM HIC ROM	9 8 7	1 2 3	Player Smith, C Cullen, G Lavigne, G	Team CSC ROM ASH	74 71 68	1 2 3 3	Player Lockridge, B Casas, T Datres, K	Team CSC GVL ASH	50 49 46	1 1 3	Player Dawkins, I Tostado, F Smith, C	Team KAN AUG CSC	211 211 209
1 2 3 4 4	Player Dean, J Aparicio, M Fernandez, J Beltre, R	Team ROM HIC ROM KAN	9 8 7 6	1 2 3 4	Player Smith, C Cullen, G Lavigne, G Ramiz, R	Team CSC ROM ASH WV	74 71 68 65	1 2 3 3 3	Player Lockridge, B Casas, T Datres, K Rhinesmith, J	Team CSC GVL ASH HAG	50 49 46 46	1 1 3 4	Player Dawkins, I Tostado, F Smith, C Lockridge, B	Team KAN AUG CSC CSC	211 211 209 204
1 2 3 4 4 4	Player Dean, J Aparicio, M Fernandez, J Beltre, R Cole, E	Team ROM HIC ROM KAN LEX	9 8 7 6	1 2 3 4 5	Player Smith, C Cullen, G Lavigne, G Ramiz, R Stowers, J	Team CSC ROM ASH WV CSC	74 71 68 65 64	1 2 3 3 3 6	Player Lockridge, B Casas, T Datres, K Rhinesmith, J Smith, C	Team CSC GVL ASH HAG CSC	50 49 46 46 46	1 1 3 4 5	Player Dawkins, I Tostado, F Smith, C Lockridge, B Montes, C	Team KAN AUG CSC CSC ASH	211 211 209 204 203
1 2 3 4 4 4 4	Player Dean, J Aparicio, M Fernandez, J Beltre, R Cole, E Cullen, G	Team ROM HIC ROM KAN LEX ROM	9 8 7 6 6	1 2 3 4 5 6	Player Smith, C Cullen, G Lavigne, G Ramiz, R Stowers, J Cole, E	Team CSC ROM ASH WV CSC LEX	74 71 68 65 64 62	1 2 3 3 6 6	Player Lockridge, B Casas, T Datres, K Rhinesmith, J Smith, C Martin, M	Team CSC GVL ASH HAG CSC GBO	50 49 46 46 46 46	1 1 3 4 5 6	Player Dawkins, I Tostado, F Smith, C Lockridge, B Montes, C Destino, A	Team KAN AUG CSC CSC ASH KAN	211 211 209 204 203 200
1 2 3 4 4 4 4 4	Player Dean, J Aparicio, M Fernandez, J Beltre, R Cole, E Cullen, G Gray, K	Team ROM HIC ROM KAN LEX ROM CSC	9 8 7 6 6 6	1 2 3 4 5 6	Player Smith, C Cullen, G Lavigne, G Ramiz, R Stowers, J Cole, E Dean, J	Team CSC ROM ASH WV CSC LEX ROM	74 71 68 65 64 62 62	1 2 3 3 6 6	Player Lockridge, B Casas, T Datres, K Rhinesmith, J Smith, C Martin, M Montes, C	Team CSC GVL ASH HAG CSC GBO ASH	50 49 46 46 46 45 45	1 1 3 4 5 6 7	Player Dawkins, I Tostado, F Smith, C Lockridge, B Montes, C Destino, A Casas, T	Team KAN AUG CSC CSC ASH KAN GVL	211 219 209 204 203 200 199
1 2 3 4 4 4 4 4 4	Player Dean, J Aparicio, M Fernandez, J Beltre, R Cole, E Cullen, G Gray, K Sanchez, K	Team ROM HIC ROM KAN LEX ROM CSC GBO	9 8 7 6 6 6 6	1 2 3 4 5 6 6	Player Smith, C Cullen, G Lavigne, G Ramiz, R Stowers, J Cole, E Dean, J Vavra, T	Team CSC ROM ASH WV CSC LEX ROM ASH	74 71 68 65 64 62 62 62	1 2 3 3 6 6	Player Lockridge, B Casas, T Datres, K Rhinesmith, J Smith, C Martin, M Montes, C Sosa, L	Team CSC GVL ASH HAG CSC GBO ASH	50 49 46 46 46 45 45 44	1 1 3 4 5 6 7 8	Player Dawkins, I Tostado, F Smith, C Lockridge, B Montes, C Destino, A Casas, T Rhinesmith, J	Team KAN AUG CSC CSC ASH KAN GVL HAG	211 211 209 204 203 200 199 198
1 2 3 4 4 4 4 4 4	Player Dean, J Aparicio, M Fernandez, J Beltre, R Cole, E Cullen, G Gray, K Sanchez, K Tostado, F	Team ROM HIC ROM KAN LEX ROM CSC GBO AUG	9 8 7 6 6 6 6 6	1 2 3 4 5 6 6 6 6	Player Smith, C Cullen, G Lavigne, G Ramiz, R Stowers, J Cole, E Dean, J Vavra, T Whatley, M Rhinesmith, J	Team CSC ROM ASH WV CSC LEX ROM ASH HIC	74 71 68 65 64 62 62 62 62	1 2 3 3 6 6	Player Lockridge, B Casas, T Datres, K Rhinesmith, J Smith, C Martin, M Montes, C Sosa, L	Team CSC GVL ASH HAG CSC GBO ASH KAN	50 49 46 46 46 45 45 44	1 1 3 4 5 6 7 8	Player Dawkins, I Tostado, F Smith, C Lockridge, B Montes, C Destino, A Casas, T Rhinesmith, J Gonzalez, P	Team KAN AUG CSC CSC ASH KAN GVL HAG HIC	211 211 209 204 203 200 199 198
1 2 3 4 4 4 4 4 4 4 4	Player Dean, J Aparicio, M Fernandez, J Beltre, R Cole, E Cullen, G Gray, K Sanchez, K Tostado, F Williams, G	Team ROM HIC ROM KAN LEX ROM CSC GBO AUG GVL	9 8 7 6 6 6 6 6 6 6	1 2 3 4 5 6 6 6 6 10	Player Smith, C Cullen, G Lavigne, G Ramiz, R Stowers, J Cole, E Dean, J Vavra, T Whatley, M Rhinesmith, J	Team CSC ROM ASH WV CSC LEX ROM ASH HIC HAG	74 71 68 65 64 62 62 62 62 62 60	1 2 3 3 3 6 6 8 9	Player Lockridge, B Casas, T Datres, K Rhinesmith, J Smith, C Martin, M Montes, C Sosa, L 3 tied	Team CSC GVL ASH HAG CSC GBO ASH KAN	50 49 46 46 46 45 45 45 44 43	1 1 3 4 5 6 7 8	Player Dawkins, I Tostado, F Smith, C Lockridge, B Montes, C Destino, A Casas, T Rhinesmith, J Gonzalez, P	Team KAN AUG CSC CSC ASH KAN GVL HAG HIC	211 211 209 204 203 200 199 198 194
1 2 3 4 4 4 4 4 4 4 4	Player Dean, J Aparicio, M Fernandez, J Beltre, R Cole, E Cullen, G Gray, K Sanchez, K Tostado, F Williams, G	Team ROM HIC ROM KAN LEX ROM CSC GBO AUG GVL R	9 8 7 6 6 6 6 6 6 6	1 2 3 4 5 6 6 6 6 6 10	Player Smith, C Cullen, G Lavigne, G Ramiz, R Stowers, J Cole, E Dean, J Vavra, T Whatley, M Rhinesmith, J	Team CSC ROM ASH WV CSC LEX ROM ASH HIC HAG	74 71 68 65 64 62 62 62 62 60	1 2 3 3 3 6 8 9	Player Lockridge, B Casas, T Datres, K Rhinesmith, J Smith, C Martin, M Montes, C Sosa, L 3 tied CS Player	Team CSC GVL ASH HAG CSC GBO ASH KAN	50 49 46 46 46 45 45 44 43	1 1 3 4 5 6 7 8	Player Dawkins, I Tostado, F Smith, C Lockridge, B Montes, C Destino, A Casas, T Rhinesmith, J Gonzalez, P	Team KAN AUG CSC CSC ASH KAN GVL HAG HIC	211 211 209 204 203 200 199 198 194
1 2 3 4 4 4 4 4 4 4 4	Player Dean, J Aparicio, M Fernandez, J Beltre, R Cole, E Cullen, G Gray, K Sanchez, K Tostado, F Williams, G	Team ROM HIC ROM KAN LEX ROM CSC GBO AUG GVL	9 8 7 6 6 6 6 6 6 6	1 2 3 4 5 6 6 6 6 10	Player Smith, C Cullen, G Lavigne, G Ramiz, R Stowers, J Cole, E Dean, J Vavra, T Whatley, M Rhinesmith, J	Team CSC ROM ASH WV CSC LEX ROM ASH HIC HAG	74 71 68 65 64 62 62 62 62 62 60	1 2 3 3 3 6 8 9	Player Lockridge, B Casas, T Datres, K Rhinesmith, J Smith, C Martin, M Montes, C Sosa, L 3 tied	Team CSC GVL ASH HAG CSC GBO ASH KAN	50 49 46 46 46 45 45 45 44 43	1 1 3 4 5 6 7 8	Player Dawkins, I Tostado, F Smith, C Lockridge, B Montes, C Destino, A Casas, T Rhinesmith, J Gonzalez, P	Team KAN AUG CSC CSC ASH KAN GVL HAG HIC	211 211 209 204 203 200 199 198 194
1 2 3 4 4 4 4 4 4 4 4 4	Player Dean, J Aparicio, M Fernandez, J Beltre, R Cole, E Cullen, G Gray, K Sanchez, K Tostado, F Williams, G	Team ROM HIC ROM KAN LEX ROM CSC GBO AUG GVL R Team ROM	9 8 7 6 6 6 6 6 6 6 6	1 2 3 4 5 6 6 6 6 6 10	Player Smith, C Cullen, G Lavigne, G Ramiz, R Stowers, J Cole, E Dean, J Vavra, T Whatley, M Rhinesmith, J	Team CSC ROM ASH WV CSC LEX ROM ASH HIC HAG	74 71 68 65 64 62 62 62 62 60 SB 47	1 2 3 3 3 5 6 8 9	Player Lockridge, B Casas, T Datres, K Rhinesmith, J Smith, C Martin, M Montes, C Sosa, L 3 tied CS Player Golsan, W	Team CSC GVL ASH HAG CSC GBO ASH KAN	50 49 46 46 46 45 45 44 43 CS 17	1 1 3 4 5 6 7 8	Player Dawkins, I Tostado, F Smith, C Lockridge, B Montes, C Destino, A Casas, T Rhinesmith, J Gonzalez, P	Team KAN AUG CSC CSC ASH KAN GVL HAG HIC	211 211 209 204 203 200 199 198 194
1 2 3 4 4 4 4 4 4 4 4 4 1 2	Player Dean, J Aparicio, M Fernandez, J Beltre, R Cole, E Cullen, G Gray, K Sanchez, K Tostado, F Williams, G	Team ROM HIC ROM KAN LEX ROM CSC GBO AUG GVL R Team ROM ROM	9 8 7 6 6 6 6 6 6 6 6 6	1 2 3 4 5 6 6 6 6 6 10	Player Smith, C Cullen, G Lavigne, G Ramiz, R Stowers, J Cole, E Dean, J Vavra, T Whatley, M Rhinesmith, J	Team CSC ROM ASH WV CSC LEX ROM ASH HIC HAG	74 71 68 65 64 62 62 62 62 60 SB 47 35	1 2 3 3 3 5 6 8 9	Player Lockridge, B Casas, T Datres, K Rhinesmith, J Smith, C Martin, M Montes, C Sosa, L 3 tied CS Player Golsan, W Stowers, J Guzzman, J	Team CSC GVL ASH HAG CSC GBO ASH KAN Team ASH CSC	50 49 46 46 46 45 45 44 43 CS 17 16	1 1 3 4 5 6 7 8	Player Dawkins, I Tostado, F Smith, C Lockridge, B Montes, C Destino, A Casas, T Rhinesmith, J Gonzalez, P	Team KAN AUG CSC CSC ASH KAN GVL HAG HIC	211 211 209 204 203 200 199 198 194
1 2 3 4 4 4 4 4 4 4 4 4 7	Player Dean, J Aparicio, M Fernandez, J Beltre, R Cole, E Cullen, G Gray, K Sanchez, K Tostado, F Williams, G Player Dean, J Cullen, G Cullen, G V Avra, T	Team ROM HIC ROM KAN LEX ROM CSC GBO AUG GVL R Team ROM ROM ASH	9 8 7 6 6 6 6 6 6 6 6 6 6 7 9	1 2 3 4 5 6 6 6 6 6 6 10	Player Smith, C Cullen, G Lavigne, G Ramiz, R Stowers, J Cole, E Dean, J Vavra, T Whatley, M Rhinesmith, J Stowers, J Hall, A Bae, J	Team ROM CSC Team ROM CSC LEX ROM ASH HIC HAG CSC CDEL	74 71 68 65 64 62 62 62 60 60 SB 47 35 33	1 2 3 3 3 5 6 8 5 9 # 1 2 3 4	Player Lockridge, B Casas, T Datres, K Phinesmith, J Smith, C Martin, M Montes, C Sosa, L 3 tied CS Player Golsan, W Stowers, J Guzman, J Bae, J	Team CSC GVL ASH HAG CSC GBO ASH KAN Team ASH CSC LEX	50 49 46 46 46 45 45 44 43 CCS 17 16 13	1 1 3 4 5 6 7 8	Player Dawkins, I Tostado, F Smith, C Lockridge, B Montes, C Destino, A Casas, T Rhinesmith, J Gonzalez, P	Team KAN AUG CSC CSC ASH KAN GVL HAG HIC	211 211 209 204 203 200 199 198 194
1 2 3 4 4 4 4 4 4 4 4 4 4 4 4 4 4 4 4 4 4	Player Dean, J Aparicio, M Fernandez, J Beltre, R Cole, E Cullen, G Gray, K Sanchez, K Tostado, F Williams, G Player Dean, J Cullen, G Vawa, T Hall, A	Team ROM HIC ROM KAN LEX ROM CSC GBO AUG GVL R Team ROM ROM ASH DEL	9 8 7 6 6 6 6 6 6 6 6 6 7 7 7 7 8	1 2 3 4 5 6 6 6 6 6 10	Player Smith, C Cullen, G Lavigne, G Ramiz, R Stowers, J Cole, E Dean, J Vavra, T Whatley, M Rhinesmith, J Player Dean, J Stowers, J Hall, A	Team CSC ROM ASH WV CSC LEX ROM ASH HIC HAG Team ROM CSC DEL GBO	74 71 68 65 64 62 62 62 60 88 47 35 33 31	1 1 2 4 3 4 4 4	Player Lockridge, B Casas, T Datres, K Rhinesmith, J Smith, C Martin, M Montes, C Sosa, L 3 tied CS Player Golsan, W Stowers, J Guzzman, J	Team CSC GVL ASH HAG CSC GBO ASH KAN Team ASH CSC LEX GBO	50 49 46 46 46 45 45 44 43 CCS 17 16 13 11	1 1 3 4 5 6 7 8	Player Dawkins, I Tostado, F Smith, C Lockridge, B Montes, C Destino, A Casas, T Rhinesmith, J Gonzalez, P	Team KAN AUG CSC CSC ASH KAN GVL HAG HIC	211 211 209 204 203 200 199 198 194
1 2 3 4 4 4 4 4 4 4 4 4 5	Player Dean, J Aparicio, M Fernandez, J Beltre, R Cole, E Cullen, G Gray, K Tostado, F Williams, G Player Dean, J Cullen, G Vavra, T Hall, A	Team ROM HIC ROM KAN LEX ROM CSC GBO AUG GVL R Team ROM ROM ASH DEL KAN	9 8 7 6 6 6 6 6 6 6 6 6 7 9 78 75	1 2 3 4 5 6 6 6 6 6 6 10	Player Smith, C Cullen, G Lavigne, G Ramiz, R Stowers, J Cole, E Dean, J Vavra, T Whatley, M Rhinesmith, J S Player Dean, J Stowers, J Hall, A Bae, J Guzman, J Guzman, J	Team CSC ROM ASH WW CSC LEX ROM ASH HIC HAG Team ROM CSC DEL GBO LWD	74 71 68 65 64 62 62 62 62 60 SB 47 35 33 31 31	1 1 2 4 4 4 4 4	Player Lockridge, B Casas, T Datres, K Rhinesmith, J Smith, C Martin, M Montes, C Sosa, L 3 tied CS Player Golsan, W Stowers, J Guzman, J Bae, J Guzman, J Bae, J Guzman, J	Team CSC GVL ASH HAG CSC GBO ASH KAN Team ASH CSC LEX GBO LWD	50 49 46 46 46 45 45 44 43 CS 17 16 13 11 11	1 1 3 4 5 6 7 8	Player Dawkins, I Tostado, F Smith, C Lockridge, B Montes, C Destino, A Casas, T Rhinesmith, J Gonzalez, P	Team KAN AUG CSC CSC ASH KAN GVL HAG HIC	211 211 209 204 203 200 199 198 194
1 2 3 4 4 4 4 4 4 4 4 4 5 6	Player Dean, J Aparicio, M Fernandez, J Beltre, R Cole, E Cullen, G Gray, K Sanchez, K Tostado, F Williams, G Player Dean, J Cullen, G Vava, T Hall, A Dawkins, I Macias, F	Team ROM HIC ROM KAN LEX ROM CSC GBO AUG GVL R Team ROM ROM ASH DEL KAN GBO	9 8 7 6 6 6 6 6 6 6 6 6 7 9 79 78 75 72	1 2 3 4 5 6 6 6 6 6 6 10 # 1 2 3 4 4 4 4 4 4 4 4 4 4 4 4 4 4 4 4 4 4	Player Smith, C Cullen, G Lavigne, G Ramiz, R Stowers, J Dean, J Vavra, T Whatley, M Rhinesmith, J Player Dean, J Stowers, J Hall, A Bae, J Guzman, J Wren, J	Team CSC ROM ASH WV CSC LEX ROM ASH HIC HAG SB Team ROM CSC DEL GBO LWD GVL	74 71 68 65 64 62 62 62 62 60 SBB 47 35 33 31 31 31	1 1 2 4 4 4 4 4	Player Lockridge, B Casas, T Datres, K Phinesmith, J Smith, C Martin, M Montes, C Sosa, L 3 tied CS Player Golsan, W Stowers, J Guzman, J Bae, J Guzman, J Maclas, F	Team CSC GVL ASH HAG CSC GBO ASH KAN Team ASH CSC LEX GBO LWD GBO	50 49 46 46 46 45 45 44 43 CS 17 16 13 11 11	1 1 3 4 5 6 7 8	Player Dawkins, I Tostado, F Smith, C Lockridge, B Montes, C Destino, A Casas, T Rhinesmith, J Gonzalez, P	Team KAN AUG CSC CSC ASH KAN GVL HAG HIC	211 211 209 204 203 200 199 198 194
1 2 3 4 4 4 4 4 4 4 4 4 5 6 6 6	Player Dean, J Aparicio, M Fernandez, J Beltre, R Cole, E Cullen, G Gray, K Sanchez, K Tostado, F Williams, G Player Dean, J Cullen, G Vavra, T Hall, A Macias, F, J Macias, F, J	Team ROM HIC ROM KAN LEX ROM CSC GBO AUG GVL Team ROM ROM ASH DEL KAN GBO HAG	9 8 7 6 6 6 6 6 6 6 6 8 8 8 8 8 8 7 9 7 8 7 8 7 7 7 7 7 7 7 7	1 2 3 4 5 6 6 6 6 6 6 10 # 1 2 3 4 4 4 7	Player Smith, C Cullen, G Lavigne, G Ramiz, R Stowers, J Cole, E Dean, J Vavra, T Whatley, M Rhinesmith, J Stowers, J Guzman, J Wren, J Guzman, J Wren, J Guzman, J Wren, J Guzman, G Guzm	Team CSC ROM ASH WV CSC LEX ROM ASH HIC HAG Team ROM CSC DEL GBO LWD GVL LEX	74 71 68 65 64 62 62 62 62 60 88 47 35 33 31 31 31 30	1 1 2 3 3 3 3 3 3 6 1 8 5 9 4 4 4 4 4 4 4 4 4	Player Lockridge, B Casas, T Datres, K Phinesmith, J Smith, C Martin, M Montes, C Sosa, L 3 tied CS Player Golsan, W Stowers, J Guzman, J Bae, J Macias, F Macias, F Macias, C	Team CSC GVL ASH HAG CSC GBO ASH KAN Team ASH CSC LEX GBO LWD GBO	50 49 46 46 46 45 45 44 43 CCS 17 16 13 11 11 11	1 1 3 4 5 6 7 8	Player Dawkins, I Tostado, F Smith, C Lockridge, B Montes, C Destino, A Casas, T Rhinesmith, J Gonzalez, P	Team KAN AUG CSC CSC ASH KAN GVL HAG HIC	211 211 209 204 203 200 199 198 194

2019 SAL Pitching Leaders

South Atlantic Pitching Leaders - 2019 - Regular Season - Qualified Players

		ERA			w				so				GS			
# 1 2 3 4 5 6 7 8	Player Corry, S Mejia, D Heasley, J Winn, K Contreras, R Manasa, A Butto, J Javier, O Irvin, J	Team AUG ROM LEX AUG CSC GBO COL ROM HAG	ERA 1.76 2.66 3.12 3.32 3.33 3.48 3.62 3.78 3.79	1 2 2 4	Player Contreras, R Adon, J Bido, O Olague, J Rangel, A Rodriguez, G	W Te. CS HA GB RC RC DE	C 12 G 11 O 11 DM 10 DM 10	# 1 2 3 4 5 6 7 7	Player Corry, S Martin, D Neuweiler, C Inman, R Bush, N Sweet, D Morales, F Rodriguez, G Haworth, H	Team AUG KAN LEX WV ASH WV LWD DEL GVL	SO 172 156 153 146 132 131 129 129 124	1 1 1 4 4	Player Jennings, S Martin, D Neuweiler, C Corry, S Inman, R Scherff, A	Tean GBO KAN LEX AUG WV GVL	9 GS 27 27 27 26 26 26 26 25	
10	Moyers, S	wv	3.86					10	Fenter, G	DEL	123					
		CG				SHO				G			5	v		
#	Player	Team	CG	#	Player	Team	SHO	#	Player	Tear	n G	#	Player	Te	am SV	
	Inman, R	WV	2		Bush, N	ASH	1		Poulin, P	ASH	54		Tona, J	AL	IG 16	
2	16	tied	1	1	Inman, R	WV	1	2 1	Martinez, A	ASH	52	2	Martinez, A	AS	H 14	
				1	Schmidt, C	ASH	1	3 .	Aybar, Y	GVL	40	3	Arias, D	W	/ 13	
				1	Ward, T	GVL	1	3	Bird, J	ASH	40	3	Conway, A	KA	N 13	
								5 .	Alldred, C	GBC	39	3	De Los Santos, Y	GE	3O 13	
								5 .	Arias, D	WV	39	3	Poulin, P	AS		
									De La Rosa, M	DEL	38		Naughton, T	DE		
									Onyshko, B	WV	38	8	Winans, A	CC		
								9	6 ti	ied	37		Browning, L	G۱		
												9	Potter, M	LV	/D 9	
		IP				AVG			w	HIP			W	ст		
#	Plaver	Team	IP	#	Player	Tea	m AVG	#	Player	Team	WHIP	#	Player	Team	WPCT	
1	Neuweiler, C	LEX	148.2	1	Corry, S	AUG	.171	1	Contreras, R	CSC	1.07	1	Corry, S	AUG	.750	
2	Martin, D	KAN	144.2	2	Contreras, R	CSC	.215	2	Corry, S	AUG	1.07	2	Contreras, R	CSC	.706	
3	Manasa, A	GBO	139.2	3	Heasley, J	LEX	.222	3	Mejia, D	ROM	1.12	3	Manasa, A	GBO	.643	
4	Contreras, R	CSC	132.1	4	Inman, R	WV	.224	4	Heasley, J	LEX	1.13	4	Moyers, S	WV	.636	
5	Bush, N	ASH	132.0	5	Butto, J	COL	.234	5	Butto, J	COL	1.17	5	Olague, J	ROM	.625	
5	Olague, J	ROM	132.0	6	Mejia, D	RON	.241	6	Winn, K	AUG	1.17	6	Heasley, J	LEX	.615	
7	Rangel, A	ROM	131.2	6	Neuweiler, C	LEX	.241	7	Manasa, A	GBO	1.19	6	Mejia, D	ROM	.615	
8	Jennings, S	GBO	130.0	8	Javier, O	RON	.242	8	Bush, N	ASH	1.22	8	Rangel, A	ROM	.588	
9	Irvin, J	HAG	128.1	9	Irvin, J	HAG	.249	9	Irvin, J	HAG	1.25	9	Inman, R	WV	.533	
10	Winn, K	AUG	127.1	10	Manasa, A	GBC	.253	10	Moyers, S	WV	1.25	10	5 tied		.500	

Augusta GreenJackets

Carolina Mudcats



Atlanta Braves affiliate since 2021 SRP Park 187 Railroad Ave. North Augusta, SC 29841 Phone: 803-349-9467 www.greenjacketsbaseball.com email: info@greenjacketsbaseball.com

Field Staff

Manager Michael Saunders Pitching Coach Elvin Nina Hitting Coach Mike Bard

2021 Schedule (36)

5/4-5/10	Augusta
5/25-5/30	Columbia
6/15-6/20	Columbia
6/29-7/4	Augusta
7/20-7/25	Columbia
9/7-9/12	Augusta



Milwaukee Brewers affiliate since 2017
Five County Stadium
1501 NC-39
Zebulon, NC 27597
Phone: 919-269-2287
www.carolinamudcats.com
email: muddy@carolinamudcats.com

Field Staff

Manager Joe Ayrault Pitching Coach Fred Dabney Hitting Coach Bobby Spain

2021 Schedule (0)





Charleston RiverDogs

Delmarva Shorebirds



Tampa Bay Rays Affiliate since 2021 Joseph P. Riley Jr. Park 360 Fishburne St. Charleston, SC 29403 Phone: 843-723-7241 Fax: 843-723-2641 www.riverdogs.com emial: admin@riverdogs.com

Field Staff

Manager	Blake Butera
Pitching Coach	Steve Watson
Hitting Coach	Wuarnner Rincones

2021 Schedule (36)

5/11-5/16	Columbia
6/8-6/13	Charleston
7/6-7/11	Columbia
7/26-8/1	Charleston
8/17-8/22	Charleston
8/31-9/5	Columiba



Baltimore Orioles affiliate since 1997
Arthur W. Perdue Stadium
6400 Hobbs Rd.
Salisbury, MD 21804
Phone: 410-219-3112
Fax: 410-219-9164
www.theshorebirds.com
email: info@theshorebirds.com

Field Staff

Manager	Dave Anderson
Pitching Coach	Robbie Aviles
Hitting Coach	Patrick Jones

2021 Schedule (0)





Down East Wood Ducks

Fayetteville Woodpeckers



Texas Rangers affiliate since 2017 Grainger Stadium 400 E. Grainger Ave Kinston, NC 28502 Phone: 252-686-5172 www.woodducksbaseball.com email: info@woodducksbaseball.com

Field Staff

Manager Pitching Coach Hitting Coach Carlos Cardoza Jordan Tiegs Eric Dorton

2021 Schedule (0)



Houston Astros affiliate since 2017 Segra Stadium 460 Hay St. Fayetteville, NC 28301 Phone: 910-339-1989 www.fayettevillewoodpeckers.com email: woodpeckers@astros.com

Field Staff

Manager Pitching Coach Hitting Coach Ray Hernandez Todd Naskedov Sean Godfrey

2021 Schedule (6) 8/10-8/15 Columbia





Fredericksburg Nationals Kannapolis Cannon Ballers



Washington Nationals affiliate since 2020 New Fredericksburg Park 42 Jackie Robinson Way Fredericksburg, VA 22401 Phone: 540-858-4242 www.frednats.com email: info@frednats.com

Field Staff

Manager Pitching Coach Hitting Coach

Mario Lisson Pat Rice Jorge Mejia

2021 Schedule (0)



Chicago White Sox affiliate since 2003 Intimidators Stadium 216 West Avenue Kannapolis, NC 28081 Phone: 704-932-3267 Fax: 704-938-7040 www.intimidatorsbaseball.com email:info@intimidatorsbaseball.com

Field Staff

Manager Pitching Coach Hitting Coach

Guillermo Quiroz John Elv Charlie Romero

2021 Schedule (6) Kannapolis 5/18-5/23





Lynchburg Hillcats

Myrtle Beach Pelicans



Cleveland Indians affiliate since 2015 Calvan Falwell Field 3180 Fort Ave. Lynchburg, VA 24501 Phone: 434-528-1144 www.lynchburg-hillcats.com email: info@lynchburg-hillcats.com

Field Staff

Manager Pitching Coach Hitting Coach Dennis Malavé Tony Arnold Chris Smith

2021 Schedule (0)




Chicago Cubs affiliate since 2015 TicketReturn.com Field at Pelicans Ballpark 1251 21st Ave N Myrtle Beach, SC 29577 Phone: 843-918-6000 www.myrtlebeachpelicans.com info@myrtlebeachpelicans.com

Field Staff

Manager Buddy Bailey Pitching Coach Clayton Mortensen Hitting Coach Dan Puente

2021 Schedule (30)

6/1-6/6	Myrtle Beach
6/22-6/27	Columbia
7/13-7/18	Myrtle Beach
8/3-8/8	Columbia
8/24-8/29	Myrtle Beach





Salem Red Sox



Boston Red Sox affiliate since 2009 Haley Toyota Field at Salem Memorial Ballpark 1008 Texas St. Salem, VA 24153 Phone: 540-389-3333 www.salemsox.com email:info@salemsox.com

Field Staff

Manager Pitching Coach Hitting Coach Luke Montz Nick Green Nelson Paulino

2021 Schedule (0)



South Atlantic League Media Relations Contacts

Club Columbia	Contact John Kocsis jkocsis@columbiafireflies.com	Office 803-726-4487
Augusta	Rylan Kobre rkobre@greenjacketbaseball.com	706-922-9467
Carolina	Greg Young mudcatsradio@carolinamudcats.com	919-269-2287
Charleston	Jason Kempf jkempf@riverdogs.com	843-577-3647
Delmarva	Sam Jellinek sjellinek@theshorebirds.com	410-219-3112
Down East	Matt Davis mdavis@woodducksbaseball.com	252-686-5172
Fayetteville	Andrew Chapman media@astros.com	910-339-1989
Fredericksberg	Erik Bremer ebremer@frednats.com	540-858-4242
Kannapolis	Trevor Wilt twilt@kcballers.com	704-932-3267
Lynchburg	Maura Sheridan msheridan@lynchburg-hillcats.com	434-528-1144
Myrtle Beach	Sam Weiderhaft media@myrtlebeachpelicans.com	843-918-6008
Salem	Danielle DiBenedetto ddibenedetto@salemsox.com	540-389-3333

Low-A East Map



Distance from Segra Park...

Augusta GreenJackets	73 miles
Carolina Mudcats	
Charleston RiverDogs	119 miles
Delmarva Shorebirds	
Down East Wood Ducks	258 miles
Fayetteville Woodpeckers	165 miles
Fredericksberg Nationals	
Kannapolis Cannon Ballers	118 miles
Lynchburg Hillcats	
Myrtle Beach Pelicans	151 miles
Salem Red Sox	



2021 SCHEDULE K



MAY

SUNDAY	MONDAY	TUESDAY	WEDNESDAY	THURSDAY	FRIDAY	SATURDAY
2	3	4	5	6	7	8
		@AUG	@AUG	@AUG	@AUG	@AUG
9 @AUG	10	11 *** CSC 7:05PM	12 11 CSC 7:05PM	13 11 CSC 7:05PM	14 iii CSC 7:05PM	15 iii CSC 6:35PM
16 ## CSC 5:05PM	17	18 @KAN	19 @KAN	20 @KAN	21 @KAN	@KAN
@KAN	24	25 AUG 7:05PM	26 AUG 7:05PM	27 AUG 7:05PM	28 ## AUG 7:05PM	29 AUG 6:35PM
30 # AUG 5:05PM	31		000	000	000	
			JULY	700		

JUNE

		· . ·				
SUNDAY	MONDAY	TUESDAY	WEDNESDAY	THURSDAY	FRIDAY	SATURDAY
		1	2	3	4	5
		@MB	@MB	@MB	@MB	@MB
6	7	8	9	10	11	12
@MB		@CSC	@CSC	@CSC	@CSC	@CSC
13	14	15	16	17	18 🔐	19
@CSC		AUG	AUG	AUG	AUG	AUG
		7:05PM	7:05PM	7:05PM	7:05PM	6:35PM
20	21	22	23	24	25 🔐	26
AUG		MB	MB	MB	MB	MB
5:05PM		7:05PM	7:05PM	7:05PM	7:05PM	6:35PM
27	28	29	30			
MB		@AUG	@AUG			
5:05PM						

SUNDAY	MONDAY	TUESDAY	WEDNESDAY	1 @AUG	2 @AUG	3 @AUG
4 @AUG	5	6 CSC 7:05PM	7 CSC 7:05PM	8 CSC 7:05PM	9 CSC 7:05PM	10 CSC 6:35PM
11 CSC 5:05PM	12	13 @MB	14 @MB	15 @MB	16 @MB	17 @MB
18 @MB	19	20 AUG 7:05PM	21 AUG 7:05PM	22 AUG 7:05PM	23 ## AUG 7:05PM	24 AUG 6:35PM
25 AUG 5:05PM	26	@CSC	@CSC	@CSC	@CSC	@CSC

		((**		0		
SUNDAY	MONDAY	TUESDAY	WEDNESDAY	THURSDAY	FRIDAY	SATURDAY
@CSC	2	3 MB 7:05PM	4 MB 7:05PM	5 MB 7:05PM	6 ₩B 7:05PM	7 MB 6:35PM
8 MB 5:05PM	9	10 FAY 7:05PM	11 FAY 7:05PM	12 FAY 7:05PM	13 ## FAY 7:05PM	14 FAY 6:35PM
15 FAY 5:05PM	16	17 @CSC	18 @CSC	19 @CSC	20 @CSC	21 @CSC
@CSC	23	24 @MB	25 @MB	26 @MB	27 @MB	28 @MB
29 @MB	30	31 CSC 7:05PM	0 0	((0 0

SEPTEMBER

SUNDAY	MONDAY	TUESDAY	WEDNESDAY 1 CSC 7:05PM	THURSDAY 2 CSC 7:05PM	FRIDAY 3 CSC 7:05PM	SATURDAY 4 CSC 6:35PM
5 CSC 5:05PM	6	7 @AUG	8 @AUG	9 @AUG	10 @AUG	11 @AUG
12 @AUG	13	14 KAN 7:05PM	15 KAN 7:05PM	16 KAN 7:05PM	17 ## KAN 7:05PM	18 KAN 6:35PM
19						



























